DRAFT

Kansas Early Learning Standards
2023 Update

Table of Contents

Table of Contents	
Kansas Early Learning Standards Committee:	4
Introduction	5
Purpose	5
Background	5
The purpose of the Kansas Early Learning Standards	6
Guiding principles for this document:	
The School Readiness Framework: A Vision for Kansas	8
Making the Connection	<u>.</u>
The Kindergarten Transition	10
Commitment to Responsive and Respectful Early Learning Environments	11
Supporting Children from Diverse Backgrounds	13
Structure of the Document	13
Approaches to Learning	14
Key Terms for Approaches to Learning	14
Approaches to Learning Standards	15
Physical Health and Development	21
Key Terms for Physical Health and Development	21
Physical Health and Development Standards	22
Social Emotional Development	27
Key Terms for Social Emotional Development	27
Social Emotional Development Standards	28

Communication and Literacy Skill Development	42
Key Terms for Communication and Literacy	42
Communication and Literacy Standards	43
Mathematical Knowledge	57
Mathematical Knowledge Key Terms	57
Mathematical Knowledge Standards	59
Science	67
Science Key Terms	67
Science Standards	68
Creative Arts	73
Creative Arts Key Terms	73
Creative Arts Standards	

Kansas Early Learning Standards Committee: Core Team

- Jennifer Adhima, Kansas Head Start Association
- Jennifer Francois, Ph.D., Kansas State University
- Jennifer Forker, Hutchinson Community College
- Michelle Gilbert, Child Care Aware of Eastern Kansas
- Misty Goosen, Ed.S., Kansas Inservice Training System
- Kimberly Kennedy, Department of Children and Families
- Natalie McClane, Kansas State Department of Education

Content Standards Specialists:

- Kathi Barton, Family Child Care
- Shannon Benoit, Wichita Public Schools
- Sharon Beougher, Early Childhood Connections
- Sheila Bertelsen, Bright Beginnings-Dodge City Public Schools
- Jenny Brase, M.S. ECSE, Kansas Inservice Training System
- Grace Cott, Child Care Aware of Eastern Kansas
- Susan Drewelow, Child Care Aware of Eastern Kansas

- Amy Meek, Kansas Children's Cabinet and Trust Fund, Director of Early Childhood
- Jennifer Pishny, Kansas Child Care Training
 Opportunities Infant Toddler Specialist Network
- Julie Rand, 619 Coordinator, Kansas State Department of Education
- Heather Schrotberger, Kansas Head Start Association
- Tricia Waggoner, Part C Coordinator, Kansas
 Department of Health and Environment
- Stephanie Wiggins, Kansas Child Care Training
 Opportunities Infant Toddler Specialist Network
- Haley Hynek, Kansas Child Care Training Opportunities
- Samantha Mothersbaugh, Growing Futures
- Stephanie Parks, Ph.D., OTR/L, University of Kansas
- Brooke Weigel, Kansas Child Care Training Opportunities
- Karla Winterscheidt, NEK-CAP Head Start
- Betsey Litscher, Bright Circle Preschool

Kansas University Center for Public Partnership and Research Support Team:

- Jenny Memmott, MME
- Clayton Jarrard

Julia Gruss

Introduction

Purpose

The Kansas Early Learning Standards (KELS) is a document that provides information and guidance to early childhood providers and teachers, including early primary grade teachers, on the developmental continuum of learning for children from birth through kindergarten. The KELS provide information regarding what young children should know and be able to do as a result of engagement with caring knowledgeable adults, evidence-based curriculum, and developmentally appropriate activities. It is a dynamic resource that providers and teachers can use as they plan activities for, choose and implement curriculum, and engage in conversations with young children and their families around early learning. It is important to remember, that standards are not to be used as an assessment tool, but rather are a cornerstone to support adults in making appropriate instructional decisions that will benefit our youngest learners.

Adults¹ are responsible for creating an environment that promotes early learning opportunities for the young children for whom they care and educate. Children learn through play and active, hands-on learning. Caregivers must use their knowledge to create experiences that are child-focused and standards-based while also meeting the needs of individual children. For infants and toddlers in particular, these standards must be linked to programs or adult decisions based upon knowledge of child development and individual learning needs, not 'required' child behaviors or skills.

For ALL children to learn, ALL adults must intentionally provide positive, inclusive, and nurturing environments that promote learning. The goal of the Kansas Early Learning Document is to provide the resources and support needed to help make this happen.

Background

This is the fourth revision of the Kansas Early Learning Standards. The first document was completed in 2006 with a second revision done in 2009 and a third revision in 2013. As with previous revisions, the work focused on updating the standards based upon new and current knowledge and research. Additionally, specific focus was placed on developmentally appropriate practices, ease of use and accessibility, as well as the incorporation of equity, diversity, and inclusion principles. This document is another result of the extensive collaboration that is a part of the Kansas early childhood education community. The early childhood community worked collaboratively and intensively to develop a high-quality and useful document that will be helpful to all early childhood care and education professionals and supportive to the work of the K-3 teaching community.

Guidance from multiple state, local and national sources was sought during the review process updating the Kansas Early Learning Standards. National, state, and local resources were used to develop a document that is firmly grounded in research, evidence-, and developmentally appropriate educational practices.

The purpose of the Kansas Early Learning Standards

The Kansas Early Learning Standards are meant to be a multi-purpose tool that can supplement the development of quality early learning environments. As such, the Standards/KELS were formed with these goals in mind:

- 1. To create a continuum that links early development to school readiness and later learning in school and life.
- 2. To provide a clear overview of milestones in a young child's development, and how experiencing quality early learning opportunities can facilitate this development.
- 3. To provide guidance for early learning professionals that enhance and support their abilities to create experiences and environments that promote early learning opportunities and support families.
- 4. To show that during the early years, children acquire skills, knowledge and abilities in all developmental areas (e.g., social-emotional, physical, early literacy, mathematics, arts), which are critical for future learning.

Utilizing the Kansas Early Learning Standards should adhere to the following design parameters:

Are Designed to:	Are NOT Designed to:
Recognize the importance of the early years as learning years.	Serve as a curriculum in an early childhood program or other setting.
Serve as a guide for appropriate curriculum development/selection.	Exclude children from a program, school or activity.
Serve as a guide for creating quality learning environments and opportunities.	Serve as an assessment for children, families or programs.

Guiding principles for this document:

(From the 2012 School Readiness Framework)

- 1. From birth, children are learning. Parents, families and caregivers are children's first teachers.
- 2. Learning is a lifelong activity, and every environment is a learning environment.
- 3. Children's success in school and life is everyone's responsibility. Communities, educational environments, families, and children should be ready to support success.
- 4. School readiness involves the whole child in the context of the family and the community. This includes the child's health and development in the following areas: physical, social, emotional, cognitive and general knowledge, communication and literacy.
- 5. Integrated services are available to children, appropriate to the age, abilities, language, and culture of each child.

- 6. Schools are ready to support the success of each child, recognizing their wide range of cultural and linguistic backgrounds, learning experiences, and differences in abilities.
- 7. A strong, direct connection exists in the early years between the quality of children's health and experiences and their later success in school and in life. School readiness in Kansas depends on involvement from public policy, funding, and system supports.

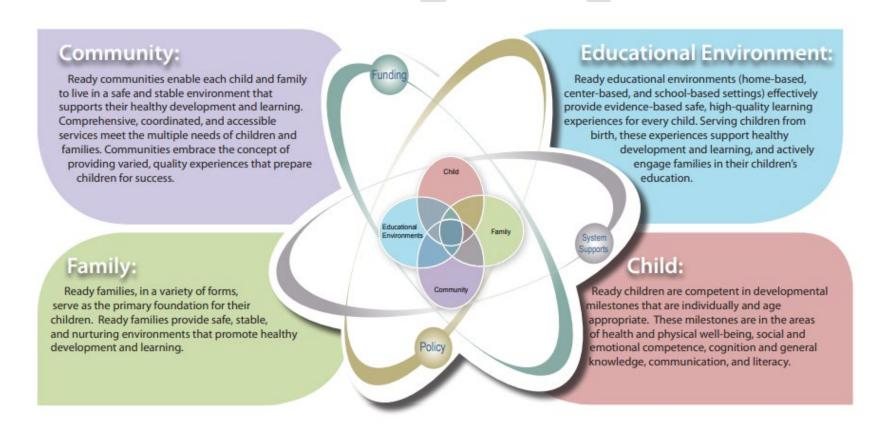


The Kansas Multi-Tiered System of Supports (MTSS) facilitates the proper implementation of Kansas Early Learning Standards through evidenced-based instruction and behavioral practices. Such supports are provided in response to the specific instructional and behavioral needs of children and are based on the ongoing and frequent collection of universal screening and progress monitoring data.

The School Readiness Framework: A Vision for Kansas

Kansans are dedicated to promoting the success of each child. An essential building block for future academic success is school readiness. Early childhood experiences—from birth to kindergarten entry—that ensure health and physical well-being and the development of cognitive, communication, and social emotional skills are necessary for school success, which has a direct influence on children's future.

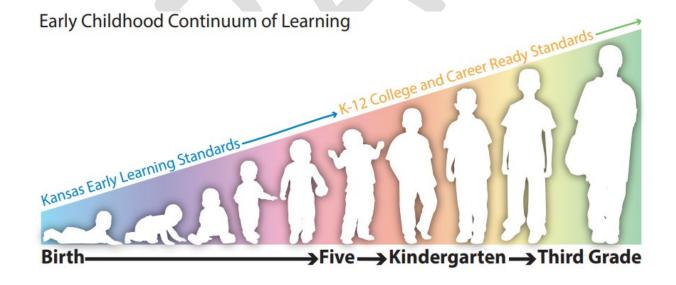
School readiness occurs within a broad context that includes four major components: 1) Community, 2) Educational Environment, 3) Family, and 4) the individual Child. These four components take into account how support comes from multiple facets of a child's life. Policy, funding, and robust systems of support factor into an effective foundation for school readiness. The relationship among these parts in achieving school readiness is shown below in the Kansas School Readiness Framework graphic.



Making the Connection

The Kansas Early Learning Standards are structured around domains of learning inclusive of a whole-child perspective. The connection between the foundational concepts and skills described in the Kansas Early Learning Standards, the School Readiness Framework, and the kindergarten through 3rd grade College and Career Ready standards (multiple content areas) is shown below.

Konson Forth Lorunium Chandondo	School Readiness Framework:	Kindergarten through 3 rd
Kansas Early Learning Standards	Indicators and Data Elements	Grade: Content standards
The Early Learning Standards provide a set of	Indicators and Data elements from the School	K-3 College and Career Standards are aligned
conceptual knowledge and skills that, when	Readiness Framework, Child Component, are	with and supported by the foundational (early
taught intentionally and appropriately in a high-	based upon the Kansas Early Learning	learning) concepts and skills and the school
quality early learning setting, can promote	Standards and provide a way to describe the	readiness Indicators and data elements.
school readiness and school success.	conceptual knowledge and skills that support	
	success in kindergarten and later school years.	



The Kindergarten Transition

The transition to kindergarten can be a difficult event for parents and children. Knowing what kindergarten teachers hope for and expect from the children entering their classroom will help parents and early learning professionals alike to prepare the children in their care for success in kindergarten, school, and later life. The Kansas Early Learning Standards in the 2023 revision includes, where possible, the aligned kindergarten grade standards--clearly showing the continuum of learning from birth through kindergarten. It is hoped that this continuum will provide some insight into the learning and development of young children, thus helping adults support the learning and excitement young children feel as they prepare to enter kindergarten.

Kansas schools are required to accept all age-eligible children (five years by August 31st). Kindergarten teachers know that they will have a group of children who have a wide range of abilities and past experiences. Such diversity enriches the excitement and learning in a kindergarten classroom, but can also provide challenges to teachers, administrators, and parents. The Kansas Early Learning Standards can help guide best practices that support learning and development in the early years before kindergarten and show the connection to the kindergarten year, promoting appropriate and best practices in the early primary classrooms. The Standards provide support to kindergarten teachers as they strive to meet the learning needs of the children in their classrooms.

Transitioning children and families into kindergarten successfully doesn't happen by accident. It is the result of a quality and productive community partnership and planning process. To support communities in their efforts to develop effective, satisfying and sustainable plans and practices, the Kansas Early Childhood Advisory Council has created a Kindergarten Transitions toolkit. The kit includes resources and a Memorandum Of Understanding (MOU) template which can be tailored to the needs and plans of each individual community.

To access the Kindergarten Transitions Toolkit, go to: kschildrenscabinet.org/mou-toolkit

Commitment to Responsive and Respectful Early Learning Environments

The Kansas Early Learning Standards (KELS) are statements describing the learning and development of young children, ages birth through five. Children's participation in high-quality, inclusive early childhood programs and their engagement in intentional learning environments can help facilitate the reaching of these milestones. The KELS provide essential information to support and enhance children's development and learning by promoting a whole-child approach, upholding the idea that learning and development are interrelated. Further, the Standards acknowledge, honor, and embrace the diversity of children and families.

The KELS reflect a wide range of age-appropriate abilities and expectations. At the same time, the KELS create a common language from which parents and professionals can discuss children's learning and development, providing a framework to help plan for the next stages of growth. The use of these standards will ultimately promote intentional teaching and therefore, improve child outcomes.

Referencing the KELS allows early care and education professionals to improve instructional planning and teaching through alignment of curriculum and other learning activities, providing both uniformity and flexibility. The KELS can be used for intentional instruction and should be individualized to meet the needs of all children. This, in turn, sets the stage for the development or selection of a curriculum that establishes the critical pieces of knowledge, the major concepts, and additional skills that should be taught. It should be noted that the KELS should not take the place of a curriculum.

It is essential that programs identify the strengths and abilities of all children to ensure that learning opportunities are maximized and that all children are fully included in every educational experience and activity. Children with disabilities may need more individualized or intensive instruction in order to develop and learn the skills, behaviors, and concepts described in the Framework. They may require accommodations in the environment or in instructional strategies. Some may require adaptive materials or assistive technology. Programs need to use the Framework in close collaboration with specialists identified on a child's Individual Family Service Plan (IFSP), Individualized Education Program (IEP), or 504 plan.

Finally, the KELS promote high- quality early childhood programming for <u>ALL</u> children in the least restrictive environment. The 2004 IDEA Individuals with Disabilities Act (IDEA) provides the following **regulatory requirement**: Each school district shall be required, to the maximum extent appropriate, to educate children with disabilities with children who are not disabled, and to provide special classes, separate schooling or for the removal of children with disabilities from the regular education environment only when the nature or severity of the disability of the child is such that education in regular classes with supplementary aids and services cannot be achieved satisfactorily. K.S.A. 72-3420 (a). The process for determining the least restrictive environment (LRE) must be individualized for each child with a disability, including preschool age children, children in public schools, private schools, or other care facilities. As such, the KELS reflect the framework from which the general curriculum is aligned and, therefore, provide the starting point from which individual adaptations or modifications can be created to meet the special needs of any child.

Inclusion of Children With Disabilities

in Kansas Early Childhood Programs

Early childhood inclusion is the practice of educating and caring for children with and without disabilities in the same environments. It embodies values, policies and practices that lead to high-quality early childhood programs.

To advance preschool inclusion in Kansas, the Kansas State Department of Education embraces the following five principles based on the federal joint policy statement from the U.S. Department of Health and Human Services/U.S. Department of Education.



1 Hold high expectations and intentionally promote the participation of preschoolers with disabilities in all learning and social activities.



2 Use evidence-based practices and supports to foster the development (cognitive, communication, physical and social-emotional) of all preschoolers.



3 Promote friendships between preschoolers with and without disabilities.



4 Promote a sense of belonging for preschoolers with disabilities and their families.



Promote the inclusion of children regardless of their level of disability (mild to most significant).



Read the full federal joint policy from the U.S. Department of Health and Human Services/U.S. Department of Education.



Federal and state requirements and guidance on least restrictive environment is located in Chapter 6, Section D of the Kansas Special Education Process Handbook. This infographic is technical assistance and a reference tool that can be used in conjunction with or in addition to the Kansas Special Education Process Handbook.

Supporting Children from Diverse Backgrounds

High-quality, inclusive systems that embrace difference through equitable opportunities and treatment are essential to holistically serving all children. Learning and development are rooted in culture and communities. Traditions, language, race, ethnicity, values, and beliefs are part of children's everyday experience, shaping their identity and influencing their thinking and learning. Equitable learning opportunities should embrace the cultural diversity of children and families as a first step for children achieving their full learning potential. Teachers and caregivers have the responsibility to respect and support each child's culture, language, and background.

Structure of the Document

The Kansas Early Learning Standards are structured to align with the Kansas College and Career Ready Standards (K-12) in developmentally appropriate ways, promoting continuity between early childhood years and the primary grades (K-3). Such continuity can facilitate smooth transitions and clarify communication between programs. The standards are intended to reflect widely accepted, research-based learning and development for children from birth through five. The domain, age, sub-headings and standard provides structure to the information, aiding adults in consulting the KELS when being responsive to the individual needs of young children.

- The Kansas Early Learning Standards include seven domains, or developmental content areas. Approaches to Learning (ATL)
- Physical Development (PHD)
- Social and Emotional Development (SED)
- Communication and Literacy (CL)
- Mathematics (M)
- Science (S)
- Creative Arts (CA)

Past versions of the KELS included a Social Studies domain. These standards were items that also fit well into the social emotional and the science domains or repeated standards that already existed in those areas. In the interest of simplicity and clarity, the KELS Revision Committee decided to integrate existing Social Studies standards into these other domains.

Approaches to Learning

This section focuses on the different ways that children engage in learning. Standards in this section create a foundation for successful learning habits by encouraging persistence, engagement, initiative, and problem solving.

Children develop positive learning habits when familiar experiences are encouraged and supported to reinforce new and more in-depth experiences, ideas, and concepts. Providing opportunities for self-directed play allows them to be motivated and practice problem-solving, social interactions, leadership, and trying new experiences.

Equity and inclusion in early childhood assures access, participation, and supports for all children of all abilities and cultural backgrounds. To foster development, a sense of belonging, friendships, and respectful relationships for all children, adults must provide a diverse range of learning opportunities, activities, settings and environments.

Key Terms for Approaches to Learning

- Engagement: Being in meaningful contact or connection with.
- Initiative: Taking action without being told.
- **Competence**: The ability to do something successfully or efficiently

The Kansas Early Learning Standards is a statewide resource and are not designed or intended to be used as part of the process of developmental screening or assessment.

Approaches to Learning Standards

A. Persistence & Engagement in Learning

a. Engagement and Attention

Young Infant (by 8 mo.)	Mobile Infant (by 18 mo.)	Toddler (by 36 mo.)	Pre 3 (by 48 mo.)	Pre 4 (by 60 mo.)	Kindergarten (by the end of Kindergarten)
ATL.i.1: Demonstrates awareness of happenings and surroundings. ATL.i.2: Controls caregiver's attention by babbling, looking at face, smiling or at times looking away to disengage. ATL.i.3: Shows interest in other children.	ATL.mi.1: Focuses on an activity but is easily distracted. ATL.mi.2: Actively participates in social games with adults, anticipating own turn (e.g., peekaboo).	ATL.t.1: Begins to maintain focus, despite distractions, during brief delays in task. ATL.t.2: Plays side-byside with another child, at times observing, imitating or engaging child in play. ATL.t.3: Continues to play when a caregiver leaves the area.	ATL.p3.1: Sustains attention to task, especially when adults offer suggestions, comments and questions as a means of support. ATL.p3.2: Ignores distractions briefly when engrossed in an activity. ATL.p3.3: Remembers and follows one or two step directions.	ATL.p4.1: Sustains attention to task despite distractions. ATL.p4.2: Gathers information through listening. Remembers what was said in brief group discussion.	No specific standards.

b. Persistence

Young Infant (by 8 mo.)	Mobile Infant (by 18 mo.)	Toddler (by 36 mo.)	Pre 3 (by 48 mo.)	Pre 4 (by 60 mo.)	Kindergarten (by the end of Kindergarten)
ATL.i.4: Tries to reproduce interesting and pleasurable effects and events (e.g., swats at mobile, reaches out for objects).	ATL.mi.3: Repeats actions intentionally to achieve a goal (e.g., drops food on the floor so adult will engage in the 'pick it up' game). ATL.mi.4: Executes simple 2-step plan (i.e., meansto-end task).	ATL.t.4: Engages in self-initiated activities for a sustained period of time. ATL.t.5: Returns to an activity after being distracted.	ATL.p3.4: Practices an activity many times until successful.	ATL.p4.3: Stays with a task for a few minutes at least five minutes. ATL.p4.4: Carries out tasks, activities, projects, or experiences from beginning to end. ATL.p4.5: Remains focused on the task at hand even when frustrated or challenged.	No specific standards.

B. Initiative

a. Curiosity and Initiative

Young Infant (by 8 mo.)	Mobile Infant (by 18 mo.)	Toddler (by 36 mo.)	Pre 3 (by 48 mo.)	Pre 4 (by 60 mo.)	Kindergarten (by the end of Kindergarten)
ATL.i.5: Shows preferences for certain toys or activities. ATL.i.6: Lifts arms toward caregiver to be picked up; explores own fingers and toes.	a variety of senses. ATL.mi.6: Chooses	ATL.t.6: Explores materials in the environment to cause a result (e.g., takes things apart, turns faucet on and off, pours water in sand box to fill a hole). ATL.t.7: Expresses preferences for familiar people, books, toys and activities; often insists on some choices. ATL.t.8: Asks questions about items/objects.	ATL.p3.5: Investigates environment with purpose during play (e.g., opens, closes, fills, empties, builds up and knocks down objects and containers). ATL.p3.6: Initiates play with other children and takes on a variety of roles while playing. ATL.p3.7: Explores, practices, understands social roles through play.	ATL.p4.6: Seeks new and varied experiences and challenges through play. ATL.p4.7: Chooses activities to do alone or with others. ATL.p4.8: Invites other children to join groups or activities. ATL.p4.9: Makes and follows plans for games or activities with other children.	No specific standards.

b. Sense of Competence

Young Infant (by 8 mo.)	Mobile Infant (by 18 mo.)	Toddler (by 36 mo.)	Pre 3 (by 48 mo.)	Pre 4 (by 60 mo.)	Kindergarten (by the end of Kindergarten)
ATL.i.7: Repeats an action to get more effect (e.g., kicking in crib to shake mobile or smiling and cooing to get attention). ATL.i.8: Comforts self by cooing, babbling, clutching or mouthing favorite object to comfort self (e.g., blanket or toy).	ATL.mi.7: Shows a sense of satisfaction when making things happen (e.g., claps with delight after touching a toy to make the music play). ATL.mi.8: Points or protests to indicate likes and dislikes. ATL.mi.9: Expresses and responds to a variety of emotions.	ATL.t.9: Refers to own abilities when communicating with others (e.g., "I'll do it!" or "Watch me!"). ATL.t.10: Begins to show assertiveness (e.g., giving orders to others). ATL.t.11: Feels comfortable in a variety of places with familiar adults.	ATL.p3.8: Recognizes own abilities and expresses satisfaction when demonstrating them to others. ATL.p3.9: Knows self as part of family, culture, spiritual group or community. ATL.p3.10: Begins to be able to release and or redirect emotional tensions, becoming more relaxed and cooperative afterwards.	ATL.p4.10: Shows pride in family composition; recognizes self as important to family and friends. ATL.p4.11: Recognizes and respects similarities and differences between self and others (e.g., gender, race, special needs, cultures, languages, family structures). ATL.p4.12: Associates emotions with words and facial expressions.	No specific standards.

C. Creativity

a. Problem Solving

Young Infant	Mobile Infant	Toddler (by 36	Pre 3 (by 48 mo.)	Pre 4 (by 60 mo.)	Kindergarten (by the end of Kindergarten)
(by 8 mo.)	(by 18 mo.)	mo.)			
	ATL.mi.10:	ATL.t.12: Seeks	ATL.p3.11:	ATL.p4.13:	SECD:K-2 Responsible Decision Making and
'	Seeks out	alternate method	Identifies a	Identifies a	Problem-Solving
	trusted adult	when first attempt	problem and	problem,	a. Identifies and illustrates safe and unsafe
	for comfort or	fails and/or seeks	attempts multiple	demonstrates	situations.
	support	adult assistance.	ways to solve it,	flexibility in	b. States the difference between appropriate
	and/or	ATL.t.13: Observes	including working	solving it and	and inappropriate behaviors.
exhibit	accepts adult	and imitates how	with others as part	changes plans if a	c. Explains the consequences and rewards of
response	assistance.	other people solve	of a team, with	better solution is	individual and community actions.
inhibition	ATL.mi.11:	problems (e.g.,	some adult	proposed.	a. Identifies what activities are scheduled for the
(e.g., waits	Tries to do	blows on warm	assistance.	ATL.p4.14: Is able	day and how much time is spent on each.
briefly if	things on	cereal after seeing	ATL.p3.12:	to delay	b. Identifies and perform steps necessary to
instructed not	own.	someone blow on	Recognizes making	gratification for	accomplish personal responsibilities in scheduled activities
to touch something).	ATI	cereal).	a mistake and	better payoff later;	scrieduled activities
-	ATL.mi.12:	ATI + 14.	sometimes is able	anticipates	SECD:K-2 Responsible Decision Making and
LATL 1.10: LOOKS L	Begins to exhibit	ATL.t.14:	to correct it.	consequences of	Problem Solving - Develops, implements, and
for caregiver		Sometimes remembers and	ATI =2.12.	own behavior.	models effective problem-solving skills.
response in	response inhibition	follows simple rules	ATL.p3.13:	ATI p.4.15.	Develops self-control skills (for example, stop,
new or	(e.g., waits	and routines, with	applies two rules	ATL.p4.15: Understands what	take a deep breath, and relax).
uncertain	briefly if		simultaneously	is real and what is	Identifies and illustrates the problem.
i situations.	instructed not	stops doing	(e.g., books go	'make-believe'.	3. Identifies desired outcome.
	to touch	something when	here, trucks	make-believe.	4. Identifies possible solutions and the pros and
	something).	directed by an	there).		cons of each solution.
	Joinetinigj.	adult.	therej.		5. Identifies and select the best solution.
		uddit.			6. Puts the solution into action.
					7. Reflects on the outcome of the solution.

b. Creativity and Flexibility

Young Infant (by 8 mo.)	Mobile Infant (by 18 mo.)	Toddler (by 36 mo.)	Pre 3 (by 48 mo.)	Pre 4 (by 60 mo.)	Kindergarten (by the end of Kindergarten)
ATL.i.11: Shows interest in looking at, feeling or exploring new objects.	ATL.mi.13: Makes discoveries about self, others and the environment through play (e.g., loudly bangs a spoon on the table, notices the sound and does it again). ATL.mi.14: May apply something already learned to something new (e.g., bangs spoon on table, then bangs spoon on overturned bowl). ATL.mi.15: May test caregiver's response to new or uncertain situation (e.g., reaching for forbidden object and then checking adult response).	ATL.t.15: Imitates others in using objects in new and/or unanticipated ways during play (e.g., imitates child who puts basket on head as a hat). ATL.t.16: May change behavior based on previous learning.	ATL.p3.14: Creates own ideas for play, using imagination and inventing new ways to use everyday materials. ATL.p3.15: Identifies questions and situations that are puzzling or interesting and has ideas for possible solutions. ATL.p3.16: Identifies ways to change behavior to respond to desires and needs of others.	ATL.p4.16: Invents new activities through play ATL.p4.17: Begins to enjoy games where must adjust response to changing rules (e.g., Simon Says); adjusts behavior to different activities/settings. ATL.p4.18: Begins to hold an arbitrary rule in mind and follows it to produce a response that differs from natural instinct (e.g., sort animal cards by color rather than by animals).	No specific standards.

Physical Health and Development

Health and physical development include nutrition, safety, wellness (physical, vision, hearing, oral), and coordinated movements through active play skills of all young children. In gross- motor development, infants begin as non-mobile beings, and in a matter of months, most roll, crawl, stand, and walk. Toddlers develop balance and coordination as they run and jump and climb. Preschoolers refine their movements and learn to use their large muscles to move with purpose and intent, to kick, throw, catch, and climb and gallop in coordinated movements. Children's hands and fingers (fine- motor development) continue to develop as they learn to feed and dress themselves, and use tools for drawing, writing, and cutting.

Movement and coordination include increasing skill and coordination of both fine (small muscle, hand-eye) and gross (large muscle) motor skills and guided by their sensory perception. A child's perceptual development refers to how children take in, interpret, and act on or respond to sensory input. Perception allows children to adapt and interact with their environment through their senses.

The early years set the stage for developing lifelong behaviors, habits, and values. Young children need varied opportunities for running, climbing, throwing as well as drawing, cutting, writing. It is particularly important for activities to be unstructured and play oriented. The best opportunities are selected by the child and intentionally planned to meet the child's interests and needs, not adult directed. Children are also learning self-help and adaptive skills during their early years. When children learn to take care of themselves, they can wash their hands, brush their teeth and do other self-care tasks.

Equity and inclusion in early childhood assures access, participation, and supports for all children of all abilities and cultural backgrounds. To foster development, a sense of belonging, friendships, and respectful relationships for all children, adults must provide a diverse range of learning opportunities, activities, settings and environments.

Key Terms for Physical Health and Development

Gross Motor- Gross motor skills are abilities that let us do tasks that involve large muscles in our torso, legs, and arms. They involve whole-body movements.

Fine Motor- Fine motor, also called small motor or hand-eye coordination, is the coordination of small muscles in movement with the eyes, hands and fingers. Fine motor skills include picking up small items, pointing to specific pictures in a book, grasping a crayon, buttoning buttons, zipping, writing and drawing, and using scissors.

Locomotor Skills- Locomotor skills enable children to move their body from one place to another. Key locomotor skills include walking, running, jumping, hopping, crawling, marching, climbing, galloping, sliding, leaping, hopping, and skipping.

The Kansas Early Learning Standards is a statewide resource and are not designed or intended to be used as part of the process of developmental screening or assessment.

Physical Health and Development Standards

A. Gross Motor Skills

Young Infant (by 8 mo.)	Mobile Infant (by 18 mo.)	Toddler (by 36 mo.)	Pre 3 (by 48 mo.)	Pre 4 (by 60 mo.)	Kindergarten (by the end of ktgn.)
PHD.i.1: Crawls through and around objects PHD.i.2: Demonstrates strength and control of head, arms, legs and trunk using purposeful movements. PHD.i.3: Reaches for objects.	PHD.mi.1: Creeps up or down stairs. PHD.mi.2: Takes independent steps. PHD.mi.3: Throws ball and other objects independently	PHD.t.1: Maintains balance when performing actions. PHD.t.2: Catches a ball with both hands. PHD.t.3: Begins to run.	PHD.p3.1: Uses locomotor skills with increasing coordination and balance.	PHD.p4.1: Demonstrates locomotor skills with control, coordination, and balance in active play. PHD.p4.2: Demonstrates coordination in using objects during active play. PHD.p4.3: Explores, practices and performs skill sets.	PHD.K.1: Demonstrates the ability to move using a variety of locomotor skills. PHD.K.2: Demonstrates clear contrasts between slow and fast movements traveling in different directions and in personal and general space. PHD.K.3: Maintains momentary balance in a variety of positions and levels. PHD.K.4: Projects objects through space using various means. PHD.K.5: Catches a self-tossed ball after it bounces.

B. Fine Motor Skills

	Toddler (by 36 mo.)	Pre 3 (by 48 mo.)	Pre 4 (by 60 mo.)	Kindergarten (by the
mo.)				end of ktgn.)
PHD.mi.4:	PHD.t.4: Coordinates	PHD.p3.2: Uses	PHD.p4.4: With	
Coordinates the use	the use of arms,	classroom and	fluency and	
of arms, hands and	hands and fingers to	household tools	accuracy, uses	
ingers to accomplish	accomplish more	independently and	classroom and	
asks.	complex tasks.	with eye-hand	household tools	
		coordination to carry	independently and	
PHD.mi.5:		out more complex	with eye-hand	
Coordinates eye-		activities.	coordination to carry	
nand movements.			out activities.	
	HD.mi.4: oordinates the use f arms, hands and ngers to accomplish asks. HD.mi.5: oordinates eye-	HD.mi.4: oordinates the use f arms, hands and ngers to accomplish asks. HD.mi.5: oordinates the use of arms, hands and fingers to accomplish more complex tasks.	HD.mi.4: oordinates the use of arms, hands and ngers to accomplish asks. HD.mi.5: Oordinates the use of arms, hands and fingers to accomplish more complex tasks. PHD.p3.2: Uses classroom and household tools independently and with eye-hand coordination to carry out more complex activities.	HD.mi.4: Oordinates the use of arms, hands and ngers to accomplish asks. HD.mi.5: Oordinates the use of arms, hands and fingers to accomplish accomplex tasks. PHD.p3.2: Uses classroom and household tools independently and coordination to carry out more complex activities. PHD.p4.4: With fluency and accuracy, uses classroom and household tools independently and with eye-hand coordination to carry out more complex activities.

C. Physical Fitness

Young Infant	Mobile Infant	Toddler (by	Pre 3 (by 48	Pre 4 (by 60 mo.)	Kindergarten (by the end of ktgn.)
(by 8 mo.)	(by 18 mo.)	36 mo.)	mo.)		
PHD.i.6:	PHD.mi.6:	PHD.t.5:	PHD.p3.3:	PHD.p4.5:	PHD.K.8: Participates in a variety of games that
Interacts	Participates in	Participates in	Participates in a	Participates in a	increase breathing and heart rate.
with	a variety of	a variety of	variety of active	variety of active	
caregivers in	active	active	play exhibiting	play exhibiting	PHD.K.9: Demonstrates sufficient muscular
a variety of	physical play.	physical play	strength and	strength and	strength by supporting body weight in various
physical		for longer	stamina.	stamina for	activities.
activities.		periods of		increasing	
		time.		amounts of time.	

D. Nutrition & Healthy Eating

Young Infant (by 8 mo.)	Mobile Infant (by 18 mo.)	Toddler (by 36 mo.)	Pre 3 (by 48 mo.)	Pre 4 (by 60 mo.)	Kindergarten (by the end of ktgn.)
		PHD.t.6: Makes simple food choices and has food preferences; demonstrates a willingness to try new foods.	PHD.p3.4: Eats a variety of foods. PHD.p3.5: Drinks from a cup without spilling and takes bites from whole foods.	PHD.p4.6: Demonstrates basic understanding that eating a variety of foods helps the body grow and be healthy. PHD.p4.7: Demonstrates increasingly complex oral motor skills.	end of ktgn.) K-2 Content Standards for Nutrition The students will begin
					food groups 2.6 The recommended daily requirements for water

E. Self-Care

Young Infant (by 8	Mobile Infant (by 18	Toddler (by 36 mo.)	Pre 3 (by 48 mo.)	Pre 4 (by 60 mo.)	Kindergarten (by the
mo.)	mo.)	(0,700-0,7		(1)	end of ktgn.)
PHD.i.8: Signals need	PHD.mi.8: Indicates	PHD.t.7: Washes	PHD.p3.6: Follows	PHD.p4.8: Follows	K-2 Content
by crying.	when pants are wet	hands and face with	basic health	basic health	Standards for
	and need to be	assistance.	practices with	practices.	Personal Health
	changed.		occasional		The students will
		PHD.t.8: May begin	reminders.	PHD.p4.9: Completes	begin to know and
		to initiate interest in		personal care tasks	comprehend:
		self-toileting.	PHD.p3.7: Completes	with increasing	
			personal care tasks	responsibility.	2.2 How to maintain
			with some adult		clean skin, hair,
			assistance.		teeth, and clothes
					2.4 The importance
					of personal health
					2.1 Steps to take for
					germ protection for
					disease prevention
					2.6 How germs are
					transmitted

F. Safety

Young Infant (by 8 mo.)	Mobile Infant (by 18 mo.)	Toddler (by 36 mo.)	Pre 3 (by 48 mo.)	Pre 4 (by 60 mo.)	Kindergarten (by the end of ktgn.)
YPHD.i.9: Shows preference for primary caregiver.	PHD.mi.9: Stops/waits when caregiver says "no" or gives a nonverbal cue for alarm/danger.	PHD.t.9: Follows adult interaction/ guidance regarding safety. PHD.t.10: Differentiates between some harmful and safe situations.	PHD.p3.8: Knows common safety rules that have been discussed or taught. PHD.p3.9: Alerts adults to potentially harmful situations.	PHD.p4.10: Identifies and follows basic safety rules with possible reminders, guidance, and support. PHD.p4.11: Demonstrates an ability to follow emergency routines with adult support. PHD.p4.12: Identifies how adults help to keep us safe.	Standards for Injury Prevention and Safety The students will begin to know and comprehend: 2.1 Safety rules and laws (ex seat belts, helmets, crossing the street, sunscreen, fire safety, etc.)
					2.5 Strategies to report verbal, mental and physical harm

Social Emotional Development

During early childhood, young children are beginning to develop an understanding of who they are, what they are feeling, and what to expect when interacting with others. Social emotional development refers to building positive social relationships and appropriately managing emotions to maintain these relationships. Forming emotional bonds is the foundation for all learning.

Young children can gain confidence and competence in living and learning with others and functioning independently and cooperatively when they have positive interactions with others. Social skills, self-regulation, friendship skills and social problem-solving should be seen as academic skills to be taught in early childhood classrooms. These skills are critical for school success, as the classroom is a social environment. Equity and inclusion in early childhood assures access, participation, and supports for all children of all abilities and cultural backgrounds. To foster development, a sense of belonging, friendships, and respectful relationships for all children, adults must provide a diverse range of learning opportunities, activities, settings and environments.

Key Terms for Social Emotional Development

Reciprocal Interactions- an exchange in which individuals or objects exhibit similar behavior, either at the same time or in a back-and-forth manner. For example, when a baby uses gazes, sounds, frowns and smiles to evoke responses from adults.

Citizenship- the quality of an individual's response to membership in a community. For example, being respectful of other people and their property.

Interpersonal- relating to relationships or communication skills between people. For example, verbal and non-verbal communication, listening skills, problem solving, and assertiveness.

The Kansas Early Learning Standards is a statewide resource and are not designed or intended to be used as part of the process of developmental screening or assessment.

Social Emotional Development Standards

- A. Character Development
 - 1. Foundations of Character Development
 - a. Develop understanding of right and wrong.

Young Infant (by 8 mo.)	Mobile Infant (by 18 mo.)	Toddler (by 36 mo.)	Pre 3 (by 48 mo.)	Pre 4 (by 60 mo.)	Kindergarten (by the end of ktgn.)
Not yet age appropriate.	Not yet age appropriate.	Not yet age appropriate.	SED.CD.p3.1: Responds to positive and negative feedback from familiar adults.	positive and negative feedback	SED.CD.K.1: Recognizes and celebrates the natural beneficial consequence of acts of character. SED.CD.K.2: Identifies community needs in the larger community, discuss effects on the community and identify positive, responsible action. SED.CD.K.3: Learns about ethical reasoning by giving examples of what makes some behaviors appropriate and inappropriate.
					SED.CD.K.4: Exhibits clear and consistent expectations of good character throughout all school activities and in all areas of the school. SED.CD.K.5: Learns about, receives and accepts feedback for responsible actions in academic and behavioral skills.

b. Foster caring attachments between fellow children, staff, and the community.

Young Infant (by 8 mo.)	Mobile Infant (by 18 mo.)	Toddler (by 36 mo.)	Pre 3 (by 48 mo.)	Pre 4 (by 60 mo.)	Kindergarten (by the end of ktgn.)
SED.CD.i.1: Initiates and engages in reciprocal interactions with familiar adults.	SED.CD.mi.1: Participates in routines and experiences that involve give and take interaction with familiar adults.	SED.CD.t.1: Interacts with familiar adults to communicate about experiences, ideas or to solve problems. SED.CD.t.2: Feels comfortable in a variety of places with familiar adults.	SED.CD.p3.2: Becomes increasingly aware of effects of own behavior on others.	SED.CD.p4.2: Recognizes effect of own behavior on others most of the time. SED.CD.p4.3: Recognizes examples and non-examples of words and actions that are helpful or hurtful.	

c. Demonstrate mutual respect and utilize strategies to build a safe and productive culture

Young Infant (by 8 mo.)	Mobile Infant (by 18 mo.)	Toddler (by 36 mo.)	Pre 3 (by 48 mo.)		Kindergarten (by the end of ktgn.)
SED.CD.i.2: Begins to form relationships with consistent caregivers.	SED.CD.mi.2: Demonstrates a secure relationship with at least one consistent caregiver	SED.CD.t.3: Begins to separate from caregiver more easily.	SED.CD.p3.3: Shows awareness of feelings of others with adult guidance and support.	SED.CD.p4.4: Shows awareness of and responds to feelings of others with adult guidance and support.	SED.CD.K.8: Demonstrates caring and respect for others. SED.CD.K.9: Describes "active listening".

d. Demonstrate actions and facilitate experiences that promote empathy, positive interactions and respectful relationships.

Young Infant (by 8 mo.)	Mobile Infant (by 18 mo.)	Toddler (by 36 mo.)	Pre 3 (by 48 mo.)	Pre 4 (by 60 mo.)	Kindergarten (by the end of ktgn.)
Not yet age appropriate	Not yet age appropriate	Not yet age appropriate	SED.CD.p3.4: Expresses interests, acceptance, affection for others.	Demonstrates an	SED.CD.K.10: Recognizes and defines bullying and teasing k-2: illustrates or demonstrates what "tattling" is and what "telling", or "reporting" is. SED.CD.K.11: Models positive peer interactions.

B. Responsible Decision Making & Problem Solving

1. Begin to develop the skills necessary to recognize and acknowledge the feelings and needs of others and how positive choices contribute to a safe community.

Young Infant (by 8 mo.)	Mobile Infant (by 18 mo.)	Toddler (by 36 mo.)	Pre 3 (by 48 mo.)	Pre 4 (by 60 mo.)	Kindergarten (by the end of ktgn.)
Not yet age appropriate	SED.R.mi.1: Shows emerging signs of responding to choices offered by adults to help guide behavior.	SED.R.t.1: Demonstrates increasing capacity to manage actions and emotional expressions with guidance from adults.	SED.R.p3.1: Begin to understand consequences of own actions with adult support.	SED.R.p4.1: Anticipates and usually accepts consequences of own actions.	SED.R.K.1: Identify and illustrate safe and unsafe situations. SED.R.K.2: State the difference between appropriate and inappropriate behaviors. SED.R.K.3: Explain the consequences and rewards of individual and community actions.

2. Demonstrates awareness of personal time and responsibilities within predictable routines.

Young Infant (by 8 mo.)	Mobile Infant (by 18 mo.)	Toddler (by 36 mo.)	Pre 3 (by 48 mo.)	Pre 4 (by 60 mo.)	Kindergarten (by the end of ktgn.)
Not yet age appropriate	SED.R.mi.2: Anticipates and participates in some familiar routines with adult assistance.	SED.R.t.2: Remembers and follows expectations for familiar routines some of the time but may find it hard to transition from preferred activities.	SED. R.p3.2: Follows predictable classroom routines and manages transitions positively most of the time when supported by an adult.	SED.R.p4.2: Follows predictable classroom routines, manages transitions positively in most situations with minimal adult support as needed.	SED.R.K.4: Identifies activities scheduled for the day and how much time is spent on each. SED.R.K.5: Identifies and performs steps necessary to accomplish personal responsibilities in scheduled
					activities.

3. Develop, implement and model effective problem-solving skills

Young Infant	Mobile Infant	Toddler (by	Pre 3 (by 48 mo.)	Pre 4 (by 60 mo.)	Kindergarten (by the end of ktgn.)
(by 8 mo.)	(by 18 mo.)	36 mo.)			
Not yet age	SED.R.mi.4:	SED.R.t.1:	SED.R.p3.6: Manages	SED.R.p4.6: Manages	SED.R.K.8: Develops self-control skills
appropriate.	Shows	Demonstrates	(i.e., expresses, inhibits	emotions, impulses	(e.g., stop, take a deep breath and
	emerging signs	increasing	or redirects) emotions,	and behaviors with	relax).
	of responding	capacity to	impulses and behaviors	minimal guidance	SED.R.K.9: Identifies and illustrates
	positively to	manage	with support from an	from adults.	the problem.
	limits and	actions and	adult.		SED.R.K.10: Identifies desired
	choices offered	emotional		SED.R.p4.7: Attempts	outcome.
	by adults to	expressions	SED.R.p3.7: Uses simple	to solve social	SED.R.K.11: Identifies possible
	help guide	with guidance	conflict resolution	problems	solutions and the pros and cons of
	behavior.	from adults.	techniques.	independently, by	each solution.

	negotia	ation or with	SED.R.K.121: Identifies and selects the
	adult a	assistance.	best solution.
			SED.R.K.123: Puts the solution into
			action.
			SED.R.K.143: Reflects on the outcome
			of the solution.

C. Personal Development

- 1. Self-Awareness
 - a. Expresses and develops an understanding of thoughts and emotions of self and others.

Young Infant (by 8 mo.)	Mobile Infant (by 18 mo.)	Toddler (by 36 mo.)	Pre 3 (by 48 mo.)	Pre 4 (by 60 mo.)	Kindergarten (by the end of ktgn.)
SED.PD.i.1 Expresses	SED.PD.mi.1	SED.PD.t.1: Shows	SED.PD.p3.1:	SED.PD.p4.1:	SED.R.K.14:
a variety of emotions	Communicates a	awareness of own	Recognizes and	Recognizes and	Identifies and
through facial	variety of emotions	emotions and uses	identifies own	identifies more	describe basic
expressions,	purposefully and	verbal and nonverbal	emotions and starts	complex emotions in	emotions.
gestures, movement	intentionally.	ways to express	to recognize and	self and others, with	
and sounds.		them.	identify the	accuracy, with adult	SED.R.K.15:
			emotions of others,	support.	Identifies situations
			with adult support.		that might evoke
				SED.PD.p4.2:	emotional
			SED.PD.p3.2: Begins	Expresses and	responses.
			to express and	responds to a range	
			respond to a range	of emotions in	SED.R.K.16:
			of emotions in	socially acceptable	Identifies positive
			socially acceptable	ways.	and negative
			ways.		emotions.

b. Develops and communicates a sense of self and positive identity.

Young Infant (by 8	Mobile Infant (by 18	Toddler (by 36 mo.)	Pre 3 (by 48 mo.)	Pre 4 (by 60 mo.)	Kindergarten (by the
mo.)	mo.)				end of ktgn.)
SED.PD.i.2: Begins to	SED.PD.mi.2:	SED.PD.t.2: Shows	SED.PD. P3.3:	SED.PD.p4.3:	SED.R.K.17: Identifies
understand self as	Recognizes self as	awareness of self as	Describes self by	Describes	personal likes and
separate person	separate person with	belonging to one or	using several basic	characteristics of	dislikes.
from others	distinct	more groups.	characteristics.	self and in	
	characteristics.			relationship to	SED.R.K.18: Identifies
		SED.PD.t.3: Identifies	SED.PD.p3.4: States	others.	personal strengths and
		own feelings, needs	basic personal		weaknesses.
		and interests.	information like	SED.PD.p4.4:	
			name and age.	States more	SED.R.K.19: Identifies
				complex personal	consequences of
			SED.PD.p3.5:	information like	behaviors.
			Displays awareness	names of family	
			of own thoughts and	members, or	SED.R.K.20: Asks
			feelings.	names of	clarifying questions.
				neighbors.	
					SED.R.K.21: Identifies
					positive responses to
					problems (e.g., get
					help, try harder, use a
					different solution).
					SED.R.K.22: Identifies
					people, places and
					other resources to go
					for help (e.g., parents,
					relatives, school
					personnel).

2. Self-Management

a. Understand and practice strategies for managing emotions and behaviors.

Young Infant (by 8	Mobile Infant (by 18	Toddler (by 36	Pre 3 (by 48 mo.)	Pre 4 (by 60 mo.)	Kindergarten (by
mo.)	mo.)	mo.)			the end of ktgn.)
SED.PD.i.3: Begins to	SED.PD.mi.3: Self	SED.PD.t.4:	SED.PD.p3.6: Makes	SED.PD.p4.5:	SED.R.K.23:
self soothe in simple	soothes in a variety	Anticipates the	personal needs and	Expresses	Describes and
ways.	of ways.	need for comfort	desires known.	preferences in a	practices sending
		and tries to		socially acceptable	effective verbal and
SED.PD.i.4:	SED.PD.mi.4: Seeks	prepare for	SED.PD.p3.7: Begins to	way most of the	nonverbal
Communicates needs	close proximity to	changes in	demonstrate the ability	time.	messages.
for help through	familiar adults for	routine.	to release and/or		
vocalizations and	security and support,		redirect emotional	SED.PD.p3.6:	SED.R.K.245:
gestures.	especially when		tensions, with adult	Develops strategies	Recognizes
	distressed.		help, becoming more	to express strong	behavior choices in
			relaxed and cooperative	emotion and calm	response to
			afterwards.	self, with adult	situations.
				help.	

b. Reflect on perspectives and emotional responses

Young Infant (by 8 mo.)	Mobile Infant (by 18 mo.)	Toddler (by 36 mo.)	Pre 3 (by 48 mo.)		Kindergarten (by the end of ktgn.)
SED.PD.i.5: Imitates	SED.PD.mi.5:	SED.PD.t.7 May	SED.PD.p3.8:	SED.PD.p4.7:	SED.R.K.26:
the expression of	Demonstrates an	respond to peer's	Recognizes own	Recognizes and	Describes common
feelings of those	awareness of others'	distress by doing	positive and	accurately describes	responses to failures
around them.	feelings.	something to make	negative feelings	own feelings most of	and
		him/her feel better.	when an adult labels	the time.	disappointments.
			them.		

c. Set, monitor, adapt and evaluate goals to achieve success in social settings.

Young Infant (by 8 mo.)	Mobile Infant (by 18	Toddler (by 36 mo.)	Pre 3 (by 48 mo.)	Pre 4 (by 60 mo.)	Kindergarten (by the end of ktgn.)
Mot yet age appropriate.	Mot yet age appropriate.	Not yet age appropriate.	SED.PD.p3.9: Completes own goal-directed activities and recognizes accomplishments while learning rules and values of family and culture.	SED.PD.p4.8: Demonstrates age- appropriate independence in decision-making regarding activities and materials.	send of ktgn.) SED.R.K.27: Defines success and the process of goal setting. SED.R.K.28: Identifies personal goals and home goals (e.g., dreams, aspirations, hopes). SED.R.K.29: Identifies factors that lead to goal achievement and success (e.g., confidence, motivation, understanding). SED.R.K.30: Identifies specific steps for achieving a particular goal.

D. Social Development

1. Social Awareness

a. Demonstrate awareness of the thoughts, feelings and perspectives of others

Young Infant (by 8	Mobile Infant (by 18	Toddler (by 36 mo.)	Pre 3 (by 48 mo.)	Pre 4 (by 60 mo.)	Kindergarten (by the
mo.)	mo.)	,		,	end of ktgn.)
Young Infant (by 8	Mobile Infant (by 18	<u> </u>	Pre 3 (by 48 mo.) SED.SD.p3.1: Expresses concern for the needs of others and people in distress.		SED.SD.K.1: Identifies
					and anticipate reactions in response to a specific situation (e.g., sharing candy
					may make your classmate smile; taking pencil may
					make your classmate yell at you).

b. Expresses comfort and joy in human diversity and develops accurate language for differences

Young Infant (by 8 mo.)	Mobile Infant (by 18 mo.)	Toddler (by 36 mo.)	Pre 3 (by 48 mo.)	Pre 4 (by 60 mo.)	Kindergarten (by the end of ktgn.)
SED.SD.i.2: Responds	SED.SD.mi.2:	SED.SD.t.3: Expresses	SED.SD.p3.3:	SED.SD.p4.3:	SED.SD.K.5:
to people and	Identifies similarities	preferences for	Compares own	Recognizes and	Describes ways that
objects in their	and differences in	familiar people,	characteristics with	respects similarities	people are similar
immediate	objects and people.	books, toys and	those of others.	and differences	and different.
environment based		activities.		between self and	
on past experience.				others.	SED.SD.K.6: Uses
		SED.SD.t.4: Uses			respectful language
		previous learning to		SED.SD.p4.4: Treats	and actions with
		inform new		others with respect	conflict or
		experiences with		when conflict or	differences of
		people and objects in		differences occur,	opinion.
		their environment.		given adult support.	

2. Interpersonal Skills

a. Demonstrate communication and social skills to interact effectively

				skills to interact effect	,
Young Infant	Mobile Infant	Toddler (by	Pre 3 (by 48	Pre 4 (by 60 mo.)	Kindergarten (by the end of ktgn.)
(by 8 mo.)	(by 18 mo.)	36 mo.)	mo.)		
SED.SD.i.3:	SED.SD.mi.3:	SED.SD.t.5:	SED.SD.p3.4:	SED.SD.p4.5:	SED.SD.K.7: Follows rules that respect
Shows	Briefly	Plays side-	Follows rules	Displays socially	classmates' needs and uses polite language (e.g.,
interest in	engages in	by-side with	and simple 1-2	competent behavior	wait for their turn, stand in line, let classmate
other	simple	another	step directions.	with peers.	finish speaking).
children.	interaction	child, at			
	with another	times	SED.SD.p3.5:	SED.SD.p4.6:	SED.SD.K.8: Uses "I" statements.
SED.SD.i.4:	child.	observing,	Begins to display	Participates in	
Repeats		imitating or	socially	conversational turn	SED.SD.K.9: Pays attention to others when they
actions that		engaging	competent	taking by listening	are speaking.
elicit social		child in	behavior with	and responding to	
responses		play.	peers.	what was said.	SED.SD.K.10: Understands the importance of
from others.					respecting personal space.
			SED.SD.p3.6:	SED.SD.p4.7:	
			Begins to	Demonstrates	SED.SD.K.11: Recognizes how facial expressions,
			participate in	strategies to join a	body language and tone communicate feelings.
			conversational	play group with	
			turn taking.	adult support.	SED.SD.K.12: Takes turns and practice sharing.
				SED.SD.p4.8: Invites	SED.SD.K.13: Practices sharing encouraging
				other children to	comments.
				join groups or	
				activities.	SED.SD.K.14: Identifies and demonstrate good
					manners.

b. Develop and maintain positive relationships

Young Infant (by 8 mo.)	Mobile Infant (by 18 mo.)	Toddler (by 36 mo.)	Pre 3 (by 48 mo.)	Pre 4 (by 60 mo.)	Kindergarten (by the end of ktgn.)
SED.SD.i.5: Initiates and engages in give and take interactions with familiar adults.	SED.SD.mi.4: Participates in routines and experiences that involve give and take interactions with familiar adults.	SED.SD.t.6: Seeks out trusted adult for comfort or support. SED.SD.t.7: Shows interest in unfamiliar adults with support from familiar adults.	SED.SD.p3.7: Shows interest in having a friend.	SED.SD.p4.9: Develops friendships with one or two preferred peers. SED.SD.p4.10: Demonstrates an understanding of which forms of emotional expression are acceptable for a given environment. SED.SD.p4.11: Adjusts behavior to different settings.	SED.SD.K.15: Recognizes how various relationships in life are different. SED.SD.K.16: Identifies and practice appropriate behaviors to maintain positive relationships (e.g., personal space, voice volume).

c. Demonstrate an ability to prevent, manage and resolve interpersonal conflicts

Young Infant (by 8 mo.)	Mobile Infant (by 18 mo.)	Toddler (by 36 mo.)	Pre 3 (by 48 mo.)	Pre 4 (by 60 mo.)	Kindergarten (by the end of ktgn.)
Not yet age	SED.SD.mi.5: Shows	SED.SD.t.8:	SED.SD.p3.8: Begins	SED.SD.p4.12:	SED.SD.K.17:
appropriate.	emerging signs of	Demonstrates an	to resolve conflicts	Resolves conflicts	Identifies conflict.
	responding	increasing capacity	with peers, given	with peers, seeking	
	appropriately to	to manage actions	adult assistance.	adult assistance	SED.SD.K.18:
	limits and choices	and emotional		when necessary.	Identifies what
	offered by adults to	expressions with			actions cause
	help guide behavior.	guidance from		SED.SD.p4.13:	conflict.
		adults.		Demonstrates	
				flexibility in solving	SED.SD.K.19:
		SED.SD.t.9: Seeks		problems; will	Identifies
		adult assistance		change plans if a	appropriate and
		when encountering a		better idea is	inappropriate ways
		problem.		thought of or	to resolve conflict.
				proposed.	

3. Community and Citizenship

SED.SD.i.6: Shows awareness of self and others. SED.SD.i.7: Demonstrates a beginning awareness of objects in the environment. SED.SD.mi.8: Demonstrates an understanding that objects and people exist when not in the child's presence. SED.SD.mi.8: SED.SD.mi.8: Demonstrates an understanding that objects and people exist when not in the child's presence. SED.SD.pa.11: Demonstrates an emerging understanding that objects and people in familiar environments. SED.SD.pa.14: Demonstrates an emerging understanding that helping with home and school. SED.SD.pa.19: Identifies leaders at home and school. SED.SD.pa.15: Identifies and correctly uses terms related to location, direction and distance. SED.SD.pa.16: Creates simple "maps" or drawings of familiar places. SED.SD.pa.11: Discriminates between "yours" and "mine. SED.SD.pa.12: Uses words to indicate direction. SED.SD.pa.13: Creates representations of familiar places. SED.SD.pa.18: Names the city and state where they live. SED.SD.pa.19: Demonstrates an understanding of time in the context of daily experiences.	Young Infant (by 8 mo.)	Mobile Infant (by 18 mo.)	Toddler (by 36 mo.)	Pre 3 (by 48 mo.)	Pre 4 (by 60 mo.)	Kindergarten (by the end of Kindergarten)
improves the quality of the environment.	Shows awareness of self and others. SED.SD.i.7: Demonstrates a beginning awareness of objects in the	Prefers familiar adults over strangers. SED.SD.mi.7: Identifies objects as "mine." SED.SD.mi.8: Demonstrates an understanding that objects and people exist when not in the child's	Identifies family members by name. SED.SD.t.11: Begins to share with others and takes turns with adult guidance. SS.t.12: Talks about objects and people in familiar	family members by relationships. SED.SD.p3.10: Trades or exchanges materials or objects with others. SED.SD.p3.11: Discriminates between "yours" and "mine. SED.SD.p3.12: Uses words to indicate direction. SED.SD.p3.13: Creates representations of familiar places through various materials. SED.SD.p3.14: Demonstrates an emerging understanding that helping with home and classroom routines improves the quality of	home and school. SED.SD.p4.15: Identifies and correctly uses terms related to location, direction and distance. SED.SD.p4.16: Creates simple "maps" or drawings of familiar places. SED.SD.p4.17: Matches objects to usual locations and identifies features of familiar places. SED.SD.p4.18: Names the city and state where they live. SED.SD.p4.19: Demonstrates an understanding of time in the context	SS.K.1: Identifie s leaders at home and

Communication and Literacy Skill Development

Through exposure to quality literature, children develop early literacy and communication skills in concepts of print, letter knowledge, narrative skills, and oral language. Literacy is the foundation of reading and writing. It is a combination of word recognition and language comprehension, far more than printed words alone. As young children engage in language-rich environments where a variety of materials, activities, and interactions are promoted, their ability to make the mental connection between sounds and letters begins to emerge. Children discover written words are another way to share their thoughts, needs, and ideas.

Dual language learners (DLLs) is a term used to emphasize the fact that young children are developing in their primary language(s) while also learning one or more additional languages. Bilingual deaf education programs that use American Sign Language and English consider their deaf and hard of hearing students to be English language learners whose first language is ASL. Supporting bilingualism from early ages can have wide ranging benefits, from cognitive and social advantages early in life to long term opportunities in the workplace later in life. As such, it is important for early childhood programs to create an environment that supports children and families from all cultures and who speak different languages.

Equity and inclusion in early childhood assures access, participation, and supports for all children of all abilities and cultural backgrounds. To foster development, a sense of belonging, friendships, and respectful relationships for all children, adults must provide a diverse range of learning opportunities, activities, settings and environments.

Key Terms for Communication and Literacy

Text- the main body of a written work. For example, books, poetry, fables, and rhymes.

Blends- combining a group of consonants together to form sounds. For example, the "tr" in trap or "spl" in splash are both blends.

Segmenting- identifying the individual sounds (phonemes) in a word. For example, a child may break the word "sand" into its component sounds – /sss/, /aaa/, /nnn/, and /d/.

Phoneme- smallest unit of speech distinguishing one word (or word element) from another, as the element p in "tap," which separates that word from "tab," "tag," and "tan."

The Kansas Early Learning Standards is a statewide resource and is not designed or intended to be used as part of the process of developmental screening or assessment.

Communication and Literacy Standards

A. Speaking and Listening

1. Conversation and Comprehension

Young Infant	Mobile Infant	Toddler (by 36 mo.)	Pre 3 (by 48	Pre 4 (by 60 mo.)	Kindergarten: (by the end of
(by 8 mo.)	(by 18 mo.)		mo.)		Ktgn)
CL.SL.i.1:	CL.SL.mi.1:	CL.SL.t.1.a: In a	CL.SL.p3.1:	CL.SL.p4.1:	SL.K.1: Participate in
Reacts to	Interacts with	conversation with a peer	Participates in	Participates	collaborative conversations with
adults through	caregivers and	or caregiver, answers	conversations	in conversations	diverse partners about topics and
vocalizations	peers using	simple questions and	with a small	in increasing	texts with peers and adults in
and/or facial	gestures, sounds	begins to ask questions	group.	group sizes.	small and larger groups to
expressions in	and one or two	using inflection and			expand language
response to	words.	intonation.	CL.SL.p3.1a:	CL.SL.p4.1a:	comprehension.
social contact			Begins to follow	Follows agreed-	
and sounds	CL.SL.mi.2:	CL.SL.t.1b: In a	agreed-upon	upon rules for	SL.K.1a: Follows agreed-upon
produced by	Shows	conversation with a peer	rules for	discussions.	rules for discussions.
others.	understanding	or caregiver, sustains a	discussions.		
	of simple	conversation with two or		CL.SL.p4.1b.	SL.K.1b: Extends a conversation
CL.SL.i.2:	requests and of	more turns.	CL.SL.p3.1b:	Continues a	through multiple exchanges.
Listens to and	statements		Continues a	conversation	
begins to	referring to	CL.SL.t.2: Confirms	conversation	through multiple	SL.K.2: Confirm sequence of
respond to	people and	understanding of	through two or	exchanges, while	events of a read aloud or media
familiar words	objects around	information presented	three	increasingly	presentation by asking and
	them.	orally through	exchanges.	staying on topic.	answering questions about key
CL.SL.i.3: Uses		verbalizations of one or			details or requesting clarification
gestures,	CL.SL.mi.3: Uses	two words or actions.	CL.SL.p3.2: Asks	CL.SL.p4.2: Asks	of what is not understood.
movements or	gestures,		and answers	and answers	
vocalizations to	movements or	CL.SL.t.3: Uses language	Who, What,	questions and	SL.K.3: Asks and answers
gain the	vocalizations to	to seek help, get	Where	makes	questions in order to seek help,
attention of a	initiate	information or clarify	questions.	predictions.	get information or clarify
familiar	interactions to	something that is not			something that is not
person.	get needs met.	understood.			understood.

2. Expressive Language

Young Infant (by 8	Mobile Infant (by 18	Toddler (by 36 mo.)	Pre 3 (by 48 mo.)	Pre 4 (by 60 mo.)	Kindergarten: (by
mo.)	mo.)				the end of Ktgn)
CL.SL.i.4: Uses	CL.SL.mi.4:	CL.SL.t.4: Uses words	CL.SL.p3.3: Begins to	CL.Sl.p4.3: Able to	SL.K.4 Use details to
gestures,	Demonstrates an	to label actions.	describe familiar	describe familiar	describe familiar
movements or	understanding of a		people, places,	people, places,	people, places,
vocalizations to	few simple	CL.SL.t.5: Uses	things and events	things and events	things or events with
communicate wants	concepts.	language to express	with support.	with support.	prompting and
and needs.		wants and needs,			support.
	CL.SL.mi.5: Speaks so	likes and dislikes.	CL.SL.p3.4: Begins to	CL.SL.p4.4: Able to	
CL.SL.i.5: Uses	that familiar adults		describe objects and	tell another person	SL.K.5 Add drawings
differing cries to	can understand	CL.SL.t.6: Speaks so	actions depicted in	about what they	or other visual
signal various	about 50% of what	that familiar listeners	pictures.	have drawn.	displays to supply
needs.	the child says.	can understand			additional detail to
		ideas, feelings and	CL.SL.p3.5: Speaks so	CL.SL.p4.5: Speaks	descriptions
CL.SL.i.6: Uses some		needs.	that unfamiliar	understandably to	
consonant vowel			listeners are usually	express ideas,	SL.K.6 Speak with
(CV) combinations.			able to understand	feelings and needs.	appropriate volume,
			ideas, feelings and		enunciation, and rate
			needs.		to express thoughts,
					feelings, and ideas
					clearly.

Language

1. Conventions of Language²

Young Infant (by 8 mo.)	Mobile Infant (by 18 mo.)	Toddler (by 36 mo.)	Pre 3 (by 48 mo.)		Kindergarten: (by the end of Ktgn)
, ,	Not yet age appropriate.	Not yet age appropriate.	Demonstrates an emerging	emerging command of the conventions of grammar and	SL.K.7 Demonstrate command of the conventions of standards
		Begins to use frequently occurring	•	usage when writing or speaking.	English grammar and usage when speaking.

nou	uns and verbs	grammar and usage		
wh	en speaking.	when writing or	CL.LS.p4.1a: Prints some	SL.K.7.a Use frequently
	!	speaking.	upper and lower-case	occurring nouns and verbs in
Beg	gins to combine	CL.LS.p3.1a: Begins to	letters.	speech.
wo	ords.	make letter-like		
	1	forms and print some	CL.LS.p4.1b: Uses basic nouns	SL.K.7.b Form regular plural
	1	letters.	and verbs.	nouns orally by adding /s/ or
		CL.LS.p3.1b: Uses		/es/ (e.g., dog, dogs; wish,
	1	frequently occurring	CL.LS.p4.1c: Begins to form	wishes).
	ı	nouns and verbs	regular plural nouns orally by	
	,	when speaking.	correctly adding /s/ or /es/	SL.K.7.c Understand and use
		CL.LS.p3.1c: Begins to	on a more frequent basis.	question words
	1	form regular plural		(interrogatives) (e.g., who,
		nouns orally by	CL.LS.p4.1d: Understands and	what, where, when, why,
		adding /s/ or /es/.	uses most question words.	how).
		CL.LS.p3.1d:		
		Understands and	CL.LS.p4.1e: Uses an	SL.K.7.d Use the most
		uses some question	increasing amount of	frequently occurring
	· ·	words.	frequently occurring	prepositions in written work
		CL.LS.p3.1e: Uses	prepositions.	(e.g., to, from, in, out, on,
		some prepositions.		off, for, of, by, with).
			CL.LS.p4.1f: Produces	
		Communicates using	complete sentences in shared	•
		at least 3–4-word	language activities.	complete sentences in
	2	sentences.		shared language activities.
		CL.LS.p3.2:	CL.LS.p4.2: Demonstrates a	
		Demonstrates a	beginning awareness of the	SL.K.8 Use words and
		beginning awareness	conventions of writing by	phrases acquired through
		of writing by using	using some letters to match	conversations, reading, and
		strings of letter-like	sounds in words and usually	read alouds.
		forms or a series of	writing from left to right.	
	1	random letters.	(May reverse some letters.)	

2. Vocabulary Acquisition and Use

CL.LS.i.1: CL.I	y 18 mo.)	Toddler (by 36	Pre 3 (by 48 mo.)	Pre 4 (by 60 mo.)	Kindergarten: (by the end of Ktgn)
	,	mo.)			
the names of familiar of s people and objects. of s reference familiar of s re	.LS.mi.1: ows iderstanding simple quests and statements ferring to		CL.LS.p3.3: Provides a label when given a "child-friendly" definition of a familiar word. CL.LS.p3.4a: Begins to demonstrate an understanding of some frequently occurring verbs and adjectives to name opposites. CL.LS.p3.4b: Distinguishes among a few verbs describing the same general action. CL.LS.p3.5: With prompting and support, begins to experiment with new words and phrases acquired through	CL.LS.p4.3: Determines or clarifies the meaning of unknown and multiple meaning words with assistance or cues from an adult CL.LS.p4.4a: Demonstrates an understanding of some frequently occurring verbs and adjectives to name opposites. CL.LS.p4.4b: Distinguishes among some verbs describing the same general action by acting out the meanings. CL.SL.p4.5: With prompting and support, begins to use new words and phrases acquired through conversations, reading and being read to and responding to texts.	RL.K.11 Determine or clarify the meaning of unknown and multiple-meaning words and phrases to expand language comprehension. RL.K.11.a Identify new meanings for familiar words and apply them accurately (e.g., knowing duck is a bird and learning the verb duck). RL.K.11.b Use the most frequently occurring inflectional endings and affixes (e.g., -ed, -s, re-, un-, pre-, -ful, -less) as a clue to the meaning of an unknown word. RL.K.12 With guidance and support from adults, explore word relationships and nuances in word meanings to expand language comprehension. RL.K.12.a Sort common objects into categories (e.g., shapes, foods) to gain a sense of the concepts the categories represent. RL.K.12.b Demonstrate understanding of frequently occurring verbs and adjectives by relating them to their opposites (antonyms). RL.K.12.c Identify real-life connections between words and their use (e.g., note places at school that are colorful). RL.K.12.d Distinguish shades of meaning among verbs describing the same general action (e.g., walk, march,

C. Literature

1. Identifying and finding meaning, details and ideas from literature.

Young Infant (by 8	Mobile Infant (by 18		Pre 3 (by 48 mo.)	Pre 4 (by 60 mo.)	Kindergarten: (by
mo.)	mo.)	readie: (by se mely	, , , , , , , , , , , , , , , , , , ,	(2) coc.,	the end of Ktgn)
CL.L.i.1: Sits on an	CL.L.mi.1: Responds	CL.L.t.1: With	CL.L.p3.1: With	CL.L.p4.1: With	RI.K.1 With
adult's lap while	to a verbal prompt	prompting and	prompting and	prompting and	prompting and
being read to and	by pointing to a	support, asks and	support, asks and	support, asks and	support, ask and
gazes at pictures in	requested picture.	answers simple	answers simple	answers questions	answer questions
books and pats		questions about a	questions about the	about key details in a	about key details in a
individual pictures.		book or story's	book or story's	book or story.	text
		content using	content.	CL.L.p4.2: With	
		pictures.	CL.L.p3.2: Uses	prompting and	RI.K.2 With
		CL.L.t.2: Retells some	pictures and	support, retells	prompting and
		events from a	illustrations to tell	books or stories with	support, identify the
		familiar book or	and retell parts of a	increasing detail and	main topic and retell
		story with close adult	book or story.	accuracy.	key details of a text.
		prompting.			
				CL.L.p4.3: With	RI.K.3 With
				prompting and	prompting and
				support, identifies	support, describe the
				characters, settings	connection between
				and major events or	two individuals,
				facts from a book or	events, ideas or
				story.	pieces of information
					in a text.

2. Structure and Format

CL.L.i.2: Shows interest in books, pictures, songs and rhyming. CL.L.mi.3: Attends to reading books, telling stories and singing. CL.L.mi.3: Attends to reading books, telling stories and singing. CL.L.mi.3: Attends to reading books, telling stories and singing. CL.L.i.2: Actively participates in book reading, storytelling, and singing. CL.L.p3.3: Exhibits Curiosity and interest in learning new words. CL.L.p4.4: Asks and answers questions about unknown words in a book. CL.L.p4.5: Interact with a larger variety of books. CL.L.p4.6: With prompting and support, describes the role of an author and an illustrator. CL.L.p3.6: Identifies the front and back CL.L.p3.6: Identifies the front and back	Young Infant (by 8	Mobile Infant (by 18	Toddler (by 36 mo.)	Pre 3 (by 48 mo.)	Pre 4 (by 60 mo.)	Kindergarten: (by the
cover of a book.	mo.) CL.L.i.2: Shows interest in books, pictures, songs and	mo.) CL.L.mi.3: Attends to reading books, telling	CL.L.t.2: Actively participates in book reading, storytelling, and singing. CL.L.t.4 Identifies the front cover of a book to orient the book correctly for	CL.L.p3.3: Exhibits curiosity and interest in learning new words. CL.L.p3.4: Interacts with a variety of books. CL.L.p3.5: Understands that books have both illustrations and print. CL.L.p3.6: Identifies	CL.L.p4.4: Asks and answers questions about unknown words in a book. CL.L.p4.5: Interact with a larger variety of books and text. CL.L.p4.6: With prompting and support, describes the role of an author	end of Ktgn) RL.K.4: Asks and answers questions about unknown words in a text. RI.K.5 Identify the front cover, back cover and title page of a book. RI.K.6 Name the author and illustrator of a text and define the role of each in presenting the ideas or information in a

3. Integration of Knowledge and Ideas

Young Infant (by 8	Mobile Infant (by 18	Toddler (by 36 mo.)	Pre 3 (by 48 mo.)	Pre 4 (by 60 mo.)	Kindergarten: (by
mo.)	mo.)				the end of Ktgn)
CL.L.i.3: Shows	CL.L.mi.3: Points to	CL.L.t.5: Given a	CL.L.p3.7: With	CL.L.p4.7: With	RI.K.7 With
interest in	familiar pictures in a	familiar repetitive	prompting and	prompting and	prompting and
photographs of	book.	and predictable	support, makes	support, uses the	support, describe the
familiar		story, anticipates	connections	illustrations to retell	relationship between
people/objects	CL.L.mi.4: Names	what comes next	between self,	major events in the	illustrations and the
	familiar people/	based on pictures	illustrations and the	story.	text in which they
	objects in	and begins to fill in	story when talking		appear (e.g., what
	photographs.	words in the story.	through the pictures	CL.L.p4.8: With	person, place, thing
			of a book.	prompting and	or idea in the text an
		CL.L.t.6: Relates		support, begins to	illustration depicts).
		characteristics or	CL.L.p3.8: With	compare and	
		actions of the	prompting and	contrast the	RI.K.8 With
		characters in a story	support compares	adventures and	prompting and
		to self.	and contrasts the	experiences of	support, identify the
			adventures and	characters in familiar	reasons an author
		CL.L.t.7: Draws	experiences of the	stories.	gives to support
		meaning from	characters to self.	CL.L.p4.9: With	points in a text.
		pictures, print and		prompting and	
		text.		support answers	RI.K.9 With
				"wh" questions such	prompting and
				as what, when,	support, identify
				where, or	basic similarities in
				why, based on	and differences
				information	between two texts
				presented in the	on the same topic
				book or story.	(e.g., in illustrations,
					descriptions or
	· ·				procedures).

4. Range of Reading and Level of Text Complexity

Young Infant (by 8 mo.)	Mobile Infant (by 18 mo.)	Toddler (by 36 mo.)	Pre 3 (by 48 mo.)		Kindergarten: (by the end of Ktgn)
CL.L.i.4: Listens	CL.L.mi.5: Listens to	CL.L.t.8 : Engages in	CL.L.p3.9: Actively	CL.L.p4.10: Actively	RI.K.13 Actively
briefly to stories	books and stories	reading activities	engages in small	engages in large and	engage in individual
being read by an	being read by an	with an adult and	group reading	small group reading	or group readings of
adult.	adult.	one or two peers.	activities with	activities with	informational text
			purpose and	purpose and	with purpose and
			understanding.	understanding.	understanding.

D. Foundational Skills

1. Print Concepts

Young Infant (by 8	Mobile Infant (by 18	Toddler (by 36 mo.)	Pre 3 (by 48 mo.)	Pre 4 (by 60 mo.)	Kindergarten: (by
mo.)	mo.)				the end of Ktgn)
CL.F.i.1: Explores	CL.F.mi.1: Explores a	CL.F.t.1 : Holds a	CL.F.p3.1: Shows an	CL.F.p4.1: Begins to	RF.K.1 Demonstrate
books by touching,	book by turning the	book right side up to	understanding that	demonstrate	understanding of the
patting and	pages (may be more	look at pictures.	print conveys	understanding of the	organization and
mouthing.	than one at a time or		meaning.	organization and	basic features of
	back to front).	CL.F.t.2: Begins to		basic features of	print.
		demonstrate an	CL.F.p3.1a:	print.	
		understanding that	Demonstrates an		RF.K.1.a Follow
		print conveys	understanding of	CL.F.p4.1a: Follows	words from left to
		meaning.	how print is read	words from left to	right, top to bottom
			(i.e., left to right, top	right, top to bottom	and page by page.
			to bottom, front to	and page by page.	
			back).		RF.K.1.b Recognize
				CL.F.p4.1b:	that spoken words
			CL.F.p3.1b:	Recognizes that	are represented in
			Demonstrates an	spoken words are	written language by
			understanding that	represented in	specific sequences of
			print conveys	written language by	letters
			meaning (i.e.,	specific sequences of	
			environmental	letters.	RF.K.1.c Understand
			print).	CL.F.p4.1c:	that words are
			CL.F.p3.1c:	Recognizes that	separated by spaces
			Recognizes letters in	letters are grouped	in print and can
			their name.	to form words.	point with one- to-
					one correspondence.
				CL.F.p4.1d:	
				Recognizes and	RF.K.1.d Recognize
				names some upper:	and name all upper-
				and lowercase	and lowercase
				letters, in addition to	letters of the
				those in first name	alphabet.

2. Phonological Awareness

Young Infant (by 8 mo.)	Mobile Infant (by 18	Toddler (by 36 mo.)	Pre 3 (by 48 mo.)	Pre 4 (by 60 mo.)	Kindergarten: (by the end
	mo.)				of Ktgn)
CL.F.i.2: Plays and	CL.F.mi.2: Shows a	CL.F.t.3: Differentiates	CL.F.p3.2: Plays with	CL.F.p4.2:	RF.K.2 Demonstrate
experiments with	varied response to	between sounds that	the sounds of	Demonstrates	understanding of
sounds through cooing,	sounds in the	are the same and	language.	understanding of	phonemes (sounds).
babbling and simple	environment.	different.		spoken words, syllables	
sounds.			CL.F.p3.2b:	and sounds.	RF.K.2.a Manipulate
	CL.F.mi.3:	CL.F.t.4: Participates in	Distinguishes whether		(segment, blend or
CL.F.i.3 Recognizes	Demonstrates	saying words in nursery	two words rhyme or	CL.F.p4.2a: Recognizes	substitute) sounds in
sounds that pertain to	enjoyment when	rhymes, finger plays,	not.	and produces rhyming	the initial, final and
their native language.	listening to nursery	jingles, songs and		words.	medial positions.
	rhymes, finger plays,	books that are read to	CL.F.p3.2c: Blends	CL.F.p4.2b: Blends and	(Phonemic awareness)
	jingles, songs and	them.	compound words and	segments syllables in	
	books that are read to		syllables in spoken	spoken words.	RF.K.2.b Isolate and
	them.		words.	CL.F.p4.2c: With	pronounce the initial,
				prompting and	medial vowel, and final
			CL.F.p3.2d: Identifies	support, blends and	phonemes (sounds)) in
			two words that start	segments initial and	threephoneme
			with the same sound.	ending sounds of single	(consonant-vowel-
				syllable words.	consonant or CVC)
			CL.F.p3.3b: Begins to		words. (This does not
			recognize and "read"	CL.F.p4.2d: States the	include CVC ending
			familiar words or	initial sound	with /l/, /r/ or /x/.)
			environmental print.	(phoneme) in	(Phonemic awareness)
				consonant-vowel	PE 1/ 2 . 0
				consonant (CVC)	RF.K.2.c Count,
				words.	produce, blend, and
					segment syllables in
				CL.F.p4.3a:	spoken words.
				Demonstrates basic	DE V.2 d Bland and
				knowledge of letter-	RF.K.2.d Blend and
				sound correspondence	segment onsets and
				by producing the sound	rimes (word families)
				of some letters.	of single-syllable
					spoken words.

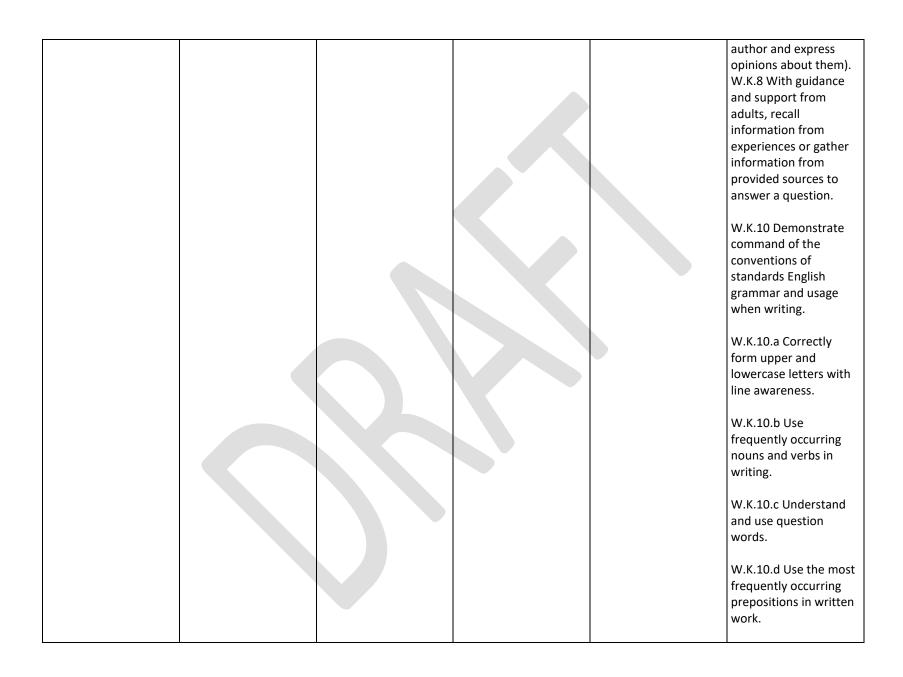
3. Fluency

Young Infant (by 8 mo.)	Mobile Infant (by 18 mo.)	Toddler (by 36 mo.)	Pre 3 (by 48 mo.)	• •	Kindergarten: (by the end of Ktgn)
Not yet age appropriate.	CL.F.mi.4: Begins to vocalize as if reading when looking at a book.	CL.F.t.5: Imitates reading in play.	CL.F.p3.4a: Begins to identify own name in print.	•	RF.K.4 Read decodable texts that support instruction.

E. Writing

Young Infant (by 8	Mobile Infant (by 18	Toddler (by 36 mo.)	Pre 3 (by 48 mo.)	Pre 4 (by 60 mo.)	Kindergarten: (by the
mo.)	mo.)				end of Ktgn)
CL.W.i.1: Shows ability	CL.W.mi.1: Picks up	CL.W.t.1: Uses thumb	CL.W.p3.1: Uses	CL.W.p4.1: Uses a	W.K.1 Use a
to transfer and	objects between	and fingers of one hand	drawing, scribbling,	combination of	combination of
manipulate an object	thumb and finger (i.e.,	to hold writing tools.	letter-like forms,	drawing, dictating or	drawing, dictating and
with hands.	pincer grasp).		random letter strings	emergent writing to	writing to compose
		CL.W.t.2: Begins to use	and/or dictation to	express thoughts and	opinion pieces in which
CL.W.i.2: Grasps	CL.W.mi.2: Uses a full-	drawing to represent	express thought and	ideas.	they tell a reader the
objects using the entire	hand grasp to hold a	objects and ideas.	ideas.		topic or the name of
hand.	writing tool to make			CL.W.p4.2:	the book they are
	scribbles.		CL.W.p3.2: Uses	Recognizably writes	writing about and state
			consistent marks to	most of the letters in	an opinion or
			represent their name	their name.	preference about the
			when writing.		topic or book.
				CL.W.p4.3: With	
			CL.W.p3.3: With	guidance and support,	W.K.2 Use a
	,		guidance and support,	responds to questions	combination of
			imitates shapes and	and suggestions and	drawing, dictating and
			strokes.	adds details to	writing to compose
				drawings or emergent	informative/explanator
				writing as needed.	y texts in which they

	CL.W.p3.4: With		name what they are
	guidance and support,	CL.W.p4.4: With	writing about and
	explores a variety of	guidance and support,	supply some
	digital tools to express	explores a variety of	information about the
	ideas.	digital tools to produce	topic.
		and publish emergent	W.K.3 Use a
	CL.W.p3.5: Participates	writing.	combination of
	in shared writing		drawing, dictating and
	projects.	CL.W.p4.5: Participates	writing to narrate a
		in shared research and	single event or several
	CL.W.p3.6: With	writing projects.	loosely linked events,
	guidance and support		tell about the events in
	from adults,	CL.W.p4.6: With	the order in which they
	collaborates with peers	guidance and support	occurred and provide a
	to recall information	from adults, recalls	reaction to what
	from experiences.	information from	happened.
		experiences or gathers	
		information from	W.K.5 With guidance
		provided sources to	and support from
		answer a question.	adults, respond to
			questions and
			suggestions from peers
			and add details to
			strengthen writing as
			needed. W.K.6 With
			guidance and support
			from adults, explore a
			variety of digital tools
			to produce and publish
			writing, including in
			collaboration with
			peers
			W.K.7 Participate in
			shared research and
			writing projects (e.g.,
			explore a number of
			books by a favorite
	L		,



		W.K.10.e Produce and expand complete sentences in shared language activities. W.K.11 Demonstrate command of the conventions of standard English capitalization, punctuation and spelling when writing. W.K.11.a Capitalize the first word in a sentence and the pronoun I. W.K.11.b Recognize and name end punctuation. W.K.11.c Write a letter or letters for most consonant and short vowel sounds. W.K.11.d Spell simple
		words phonetically, drawing on knowledge of letter-sound relationships.

Mathematical Knowledge

Early in life, young children spontaneously explore and naturally use mathematics in their environments. Children begin to learn essential math skills through play. They compare, notice similarities and differences, and group toys and materials. This ability to organize information into categories, quantify data and solve problems helps children learn about time, space and numbers. Over time, they develop the vocabulary and skills to:

- Describe relationships between objects in the environment.
- Describe patterns
- Express order and position
- Measure

Mathematics helps children make sense of the physical and social worlds around them, and they intuitively incorporate math as they make comments such as:

- "He has more than I do!"
- "That won't fit in there. It's too big."
- "I can't move it. It's too heavy."

By taking advantage of moments when children are naturally using math and by carefully planning a variety of experiences with mathematical ideas in mind, adults can cultivate and extend children's natural interest in math. Positive experiences where children use mathematics to solve problems help children to develop curiosity, imagination, flexibility, inventiveness and persistence which all combine to contribute to their future success in and out of school.

Equity and inclusion in early childhood assures access, participation, and supports for all children of all abilities and cultural backgrounds. To foster development, a sense of belonging, friendships, and respectful relationships for all children, adults must provide a diverse range of learning opportunities, activities, settings and environments.

Mathematical Knowledge Key Terms

- Attributes: The traits or properties of a shape or an object.
- Cardinality: Understands that the last number name identifies the quantity of objects counted.
- Subitizing: The ability to see how many items are in a group without counting
- Algebraic thinking: patterns and measurements
- Sequencing- listing numbers or objects in a special order.
- Rote counting- When a child can remember and recite numbers in the correct order
- Rational Counting: Assign a number with the object one is counting; Matching number names to individual items to determine how many are in a set

• **Positional Words**: Words and phrases that describe the position of people or objects. Examples would be the words 'in', 'under', and 'over', or the phrases 'on top of', or 'next to'

The Kansas Early Learning Standards is a statewide resource and are not designed or intended to be used as part of the process of developmental screening or assessment.



Mathematical Knowledge Standards

A. Counting and Cardinality

1. Know number names and counting sequence

Young Infant (by 8	Mobile Infant (by 18		Pre 3 (by 48 mo.)	Pre 4 (by 60 mo.)	Kindergarten (by the
mo.)	mo.)	, , ,			end of ktgn.)
Not yet age	M.CC.mi.1: Names	M.CC.t.1: Verbally	M.CC.p3.1: Counts in	M.CC.p4.1: Counts in	M.CC.K.1: Counts to
appropriate.	some number words	counts in sequence	sequence to 10.	sequence to 20.	100 by ones and by
	but not in sequence.	to 3.		M.CC.p4.2:	tens.
			M.CC.p3.2:	Represents a group	
			Demonstrates an	of objects with a	M.CC.K.2: Counts
			understanding that	written numeral 0-	forward beginning
			number names can	12 (with 0	from a given number
			be represented with	representing a count	within the known
			a written numeral.	of no objects).	sequence (instead of
					having to begin at 1).
				M.CC.p4.3: Counts	
				forward beginning	
				from a given number	M.CC.K.3: Writes
				(under 10) within the	numbers from 0 to
				known sequence	20.
				(instead of having to	
				begin at 1).	

2. Count to identify the number of objects

Young	Mobile Infant	Toddler (by 36	Pre 3 (by 48	Pre 4 (by 60 mo.)	Kindergarten (by the end of ktgn.)
Infant (by 8	(by 18 mo.)	mo.)	mo.)	11C 4 (by 66 mo.)	kindergarten (by the end of kight)
mo.)	(by 10 mo.)				
Not yet age appropriate.	M.CC.mi.2: Attends to	M.CC.t.2: Shows understanding	M.CC.p3.3: Uses one-to-	M.CC.p4.4: Understand that numbers represent	M.CC.K.1: Understands the relationship between numbers and
	quantities when interacting	that numbers represent quantity and	one correspondence during play	quantities (cardinality). M.CC.p4.4a: Uses one-to-	quantities; connect counting to cardinality.
	with objects.	demonstrate understanding of words that identify how much).	situations. M.CC.p3.4: Initiates counting	one correspondence when counting objects, saying the number names in the standard order pairing with each object	M.CC.K.1a: When counting objects, says the number names in sequential order, pairing each object with one and only one number name and each number name with one and only one
		M.CC.t.3: Shows	without prompting.	M.CC.p4.4b1: Understands	object.
		understanding of one-to-one correspondence.	M.CC.p3.5: Uses number words to	that the last number name identifies the quantity of objects counted (cardinality).	M.CC.K.1b: Understands that the last number name said tells the number of objects counted. Understands that the number of objects is the same
			indicate the quantity in small sets of	M.CC.p4.4b2: Understands that the number of objects	regardless of their arrangement or the order in which they were counted.
			objects.	remains the same regardless of the order in which the objects were counted.	M.CC.K.1c: Understands that each successive number name refers to a quantity that is one larger.
				M.CC.p4.5: Counts to answer "how many?" questions about as many as 10 things arranged in a line, a rectangular array or a circle	M.CC.K.2: Counts to answer "how many?" questions about as many as 20 things arranged in a line, a rectangular array or a circle or as many as 10 things in a scattered
				or as many as 5 things in a scattered configuration.	configuration; given a number from 1–20, counts out that many objects.

3. Compare Numbers

3. Compare No	1	To dellar (last 20 mag)	D. 2 (last 40 mm =)	D. 4 (b. 60)	It's also as a three floor the a
Young Infant (by 8	Mobile Infant (by 18	Toddler (by 36 mo.)	Pre 3 (by 48 mo.)	Pre 4 (by 60 mo.)	Kindergarten (by the
mo.)	mo.)				end of ktgn.)
M.CC.i.1: Holds an	M.CC.mi.3: Places	M.CC.t.4:	M.CC.p3.6: Identifies	M.CC.p4.6: Identifies	M.CC.K.6: Identifies
object in each hand.	objects using one to	Demonstrates an	whether the number	whether the number	whether the number
	one correspondence	understanding that	of objects in one	of objects in one	of objects in one
	but does not fully	one collection has	group is more or less	group is greater	group is greater
	understand this	more than another	as compared to the	than, less than or	than, less than or
	creates equal	when the collections	number of objects in	equal to the number	equal to the number
	groups.	are quite different in	another group up to	of objects in another	of objects in another
		size (e.g., one	5.	group up to 10.	group (e.g., by using
		collection is at least			matching and
		twice the other).	M.CC.p3.7: When	M.CC.p4.7: Subitizes	counting
			shown a collection of	to 5.	strategies).
			up to 3 items,		
			creates another	M.CC.p4.8:	M.CC.K.2: Compares
			collection of equal	Compares two	two numbers
			amounts.	numbers between 1	between 1 and 10
				and 5 when	presented as written
				presented as written	numerals.
				numerals.	
					M.CC.K.7 Compares
					two numbers
					between 1 and 10
					presented as written
					numerals.

B. Operations and Algebraic Thinking

1. Understand addition as putting together and subtraction as taking from

Young Infant	Mobile	Toddler (by 36	Pre 3 (by 48	Pre 4 (by 60 mo.)	Kindergarten (by the end of ktgn.)
(by 8 mo.)	Infant (by 18	mo.)	mo.)		
	mo.)				
Not yet age	Not yet age	M.OA.t.1:	M.OA.p3.1:	M.OA.p4.1:	M.OA.K.1: Represents addition and subtraction
appropriate.	appropriate.	Demonstrates	Demonstrates	Demonstrates an	with objects, fingers, mental images, drawings,
		an	an	understanding of	sounds (e.g., claps), acting out situations,
		understanding	understanding	addition and	verbal explanations, expressions or equations.
		that adding to	of addition by	subtraction by using	
		a group	using objects in	objects, fingers and	M.OA.K.2: Solves addition and subtraction
		increases the	practical	acting out practical	word problems and adds and subtracts within
		number of	situations.	situations.	10 (e.g., by using objects or drawings to
		objects in the			represent the problem).
		group.	M.OA.p3.2: Uses	M.OA.p4.2:	
			concrete objects	Composes and	M.OA.K.3: Decomposes numbers less than or
		M.OA.t.2:	including shapes	decomposes	equal to 10 into pairs in more than one way
		Copies and	to copy simple	numbers less than or	(e.g., by using objects or drawings) and records
		anticipates a	patterns.	equal to 5 into pairs	each decomposition by a drawing or equation
		repeating		in more than one	(e.g., $5 = 2 + 3$ and $5 = 4 + 1$).
		pattern.		way by using	
				objects.	M.OA.K.4: For any number from 1 to 9, finds
					the number that makes 10 when added to the
				M.OA.p4.3: Identifies	given number (e.g., by using objects or
				patterns in the real	drawings) and record the answer with a
				world and in	drawing or equation.
				numbers.	
					M.OA.K.5: Fluently adds and subtracts within
					5.

C. Measurement and Data

1. Describe and compare measurable attributes

Young Infant (by 8	Mobile Infant (by 18	Toddler (by 36 mo.)	Pre 3 (by 48 mo.)	Pre 4 (by 60 mo.)	Kindergarten (by the
mo.)	mo.)	, , ,	, , ,		end of ktgn.)
M.MD.i.1: Explores	M.MD.mi.1: Shows	M.MD.t.1: Starts to	M.MD.p3.1:	M.MD.p4.1:	M.MD.K.1: Describes
properties of	awareness of the size	use words to	Demonstrates an	Describes and	measurable
objects.	of objects where the	describe measurable	understanding that	compares objects	attributes of objects
	size difference is	attributes.	objects can be	using measurable	(e.g., length or
	great.		compared by one	attributes (length,	weight). Describes
			attribute and begins	size, capacity and	several measurable
			to use words such as	weight).	attributes of a single
			bigger, smaller and		object.
			longer.	M.MD.p4.2: Directly	
				compares two	M.MD.K.2: Directly
				objects with a	compares two
				measurable attribute	objects with a
				in common to see	measurable attribute
				which objects has	in common, to see
				"more of"/ "less of"	which object has
				the attribute.	"more of"/ "less of"
					the attribute and
					describes the
					difference (e.g.,
					directly compare the
					heights of two
					children and describe
					one child as taller/
					shorter).

2. Classify objects and count the number of objects in each category

Young Infant (by 8	Mobile Infant (by 18	Toddler (by 36 mo.)	Pre 3 (by 48 mo.)	Pre 4 (by 60 mo.)	Kindergarten (by the
mo.)	mo.)				end of ktgn.)
Not yet age	M.MD.mi.2 Matches	M.MD.t.2: Groups	M.MD.p3.2: Sorts	M.MD.p4.3: Sorts	M.MD.K.3: Classifies
appropriate.	two objects that are	two or more objects	objects into two or	objects into	objects into given
	the same and selects	by one attribute.	more groups by their	categories; counts	categories; counts the
	similar items from a		properties or uses.	the numbers of	numbers of objects in
	group.	M.MD.t.3: Names		objects in each	each category and
		groups of 1-2 items		category (limit	sorts the categories
		(precursor to		category counts to	by count.
		subitizing).		less than or equal to	
				10); makes	
				comparisons	
				between the	
				categories based on	
				quantity.	
				M.MD.p4.4: Collects	
				data by categories to	
				answer simple	
				questions.	

D. Geometry

1. Identify and Describe Shapes

V	Describe Snapes	T. J.H //. 26	D 2 /l	D 4 (1. CO)	IC . I /b Ib .
. ,	Mobile Infant (by 18	Toddler (by 36 mo.)	Pre 3 (by 48 mo.)	Pre 4 (by 60 mo.)	Kindergarten (by the
mo.)	mo.)				end of ktgn.)
M.G.i.1: Focuses	M.G.mi.1: Explores	(Circles, squares,	(Squares, circles,	(Squares, circles,	(Squares, circles,
attention on size,	geometric shapes	typical triangles)	triangles,	triangles, rectangles,	triangles, rectangles,
color, and shape of	through		rectangles)	cubes, cones,	hexagons, cubes,
objects in the	manipulating	M.G.t.1: Matches		cylinders and	cones, cylinders and
environment.	objects.	basic shapes with	M.G.p3.1: Correctly	spheres)	spheres)
	•	different	names shapes		
		orientations and	regardless of their	M.G.p4.1: Correctly	M.G.K.1: Describes
		sizes.	orientations or	name shapes	objects in the
			overall size.	regardless of their	environment using
		M.G.t.12		orientations or	names of shapes and
		Demonstrates an	M.G.p3.2: Describes	overall size.	describes the relative
		understanding of	objects in the		positions of these
		simple location/	environment using	M.G.p4.2: Describes	objects using terms
		position words.	names of shapes	objects in the	(e.g., above, below,
			and uses actions and	environment using	beside, in front of,
			words to indicate	names of shapes	behind and next to).
			relative positions of	and describes the	
			these objects.	relative positions of	M.G.K.2: Correctly
				these objects using	names shapes
				terms.	regardless of their
					orientations or overall
					size.
					M.G.K.3: Identifies
					shapes as two
					dimensional (lying in a
					plane, "flat") or three-
					dimensional (solid").

2. Analyze, compare, create, and compose shapes

Young Infant (by 8	Mobile Infant (by 18	Toddler (by 36 mo.)	Pre 3 (by 48 mo.)	Pre 4 (by 60 mo.)	Kindergarten (by the
mo.)	mo.)			, ,	end of ktgn.)
M.G.i.2: Explores the	M.G.mi.2: Uses trial	M.G.t.3: Manipulates	M.G.p3.3: Analyzes	M.G.p4.3: Analyzes	M.G.K.4: Analyzes and
properties of objects	and error strategies	shapes to place in a	and compares shapes	and compares two-	compares two- and
by reaching for and	to fit objects	form board or simple	of different sizes and	and three-	three-dimensional
grasping a toy or by	together.	puzzle.	orientations and	dimensional	shapes, in different
mouthing the object.			describes similarities,	shapes of different	sizes and orientations,
			differences, parts,	sizes and	using informal
			and other	orientations, and	language to de- scribe
			attributes.	describes	their similarities,
				similarities,	differences, parts (e.g.,
			M.G.p3.4: Plays with	differences, parts,	number of sides and
			and manipulates	and other	vertices/ "corners")
			shapes.	attributes.	and other attributes
					(e.g., having sides of
				M.G.p4.4: Creates	equal length).
				shapes during play	
				by building,	M.G.K.5: Models
				drawing, etc.	shapes in the world by
					building shapes from
				M.G.p4.5: Puts	components (e.g.,
				together several	sticks and clay balls)
				shapes to make a	and drawing shapes.
				picture and fill	
				simple outline	M C K C C
				puzzles.	M.G.K.6: Composes
					simple shapes to form
					larger shapes (e.g.,
					"Can you join these
					two triangles with full
					sides touching to make
					a rectangle?").

Science

Children are natural scientists. They possess an intrinsic desire to explore the world around them, and science feeds the curiosity and engagement of children. Through scientific explorations, children learn to record and document their observations of changes, identify patterns, and discuss relationships to help build understanding. Science engages children's senses and encourages children to ask questions, investigate and develop new ways of thinking. By participating in varied and consistent opportunities to observe, manipulate, test, reflect, and respond to open-ended questions, children have an opportunity develop knowledge about their environment and learn important scientific skills to foster the ongoing development of problem-solving abilities. Adults can help children grow into curious and confident scientists through intentional teaching.

Equity and inclusion in early childhood assures access, participation, and supports for all children of all abilities and cultural backgrounds. To foster development, a sense of belonging, friendships, and respectful relationships for all children, adults must provide a diverse range of learning opportunities, activities, settings and environments.

Science Key Terms

Simple Machines- any of several devices with few or no moving parts that are used to modify motion and the magnitude of a force to perform work. Simple machines include screw, inclined plane, wedge, lever, wheel and axle, and pulley.

Habitat- a place where an organism makes its home.

Organism- an individual animal, plant or single-celled life form.

The Kansas Early Learning Standards is a statewide resource and are not designed or intended to be used as part of the process of developmental screening or assessment.

Science Standards

A. Scientific Inquiry

Young Infant (by 8 mo.)	Mobile Infant (by 18 mo.)	Toddler (by 36 mo.)	Pre 3 (by 48 mo.)	Pre 4 (by 60 mo.)	Kindergarten (by the end of ktgn.)
S.i.5: Uses senses to investigate their environment by mouthing, touching, shaking, or dropping.	S.mi.5: Acts intentionally to achieve a goal or when manipulating an object.	S.t.9: Uses five senses to observe objects, materials, organisms, and events.	things work, seeks information from others. S.p3.10: Provides simple verbal or signed descriptions.	S.p4.13: Makes increasingly complex observations of objects, materials, organisms, and events. S.p4.14: Provides greater detail in descriptions. S.p4.15: Asks questions, predicts, experiments, draws conclusions, and explains results.	

B. Movement and Simple Machines

Young Infant	Mobile Infant	Toddler (by 36 mo.)	Pre 3 (by 48 mo.)	Pre 4 (by 60 mo.)	Kindergarten (by the end of ktgn.)
(by 8 mo.)	(by 18 mo.)				
S.i.1:	S.mi.1:	S.t.1: Demonstrates	S.p3.1: Explores and	S.p4.1: Describes	K-PS2-1: Plans and conducts an
Occasionally	Purposefully	an understanding of	experiments with	and compares the	investigation to compare the
uses simple	initiates actions	basic cause and	familiar and	effects of common	effects of different strengths or
problem-	on objects to	effect.	unfamiliar objects to	forces (like push and	different directions of pushes and
solving to	make things		examine how	pull) on objects and	pulls on the motion of an object.
reach objects.	happen.	S.t.2: Acts upon	objects move when	the impact of	
		objects to see any	acted on by force.	gravity, magnetism	K-PS3-C: Understands the
	S.mi.2: Notices	novel movement		and mechanical	relationship between energy and
S.i.2: Repeats	objects in	their action causes.		forces like ramps,	forces (e.g., a bigger push or pull
behaviors to	motion and			gears, pendulums	makes things go faster).
figure out	acts on that			and other simple	
cause and	object to			machines.	K- PS2-2: Analyzes data to
effect.	replicate the				determine if a design solution
	motion.			S.p4.2: Recognizes	works as intended to change the
				and describes the	speed or directions of an object
				effect of his/her	with a push or a pull.
				own actions on	
				objects.	K-PS2-A: Forces and Motion:
					understands that pushes and pulls
					can have different strengths and
					directions.
					K-PS2-B: Types of Interactions:
					Understands that when objects
					touch or collide, they push one
					another and can change motion.

B. Living Things

Young Infant (by 8	Mobile Infant (by 18	Toddler (by 36 mo.)	Pre 3 (by 48 mo.)	Pre 4 (by 60 mo.)	Kindergarten (by the
mo.)	mo.)				end of ktgn.)
S.i.3: Shows interest	S.mi.3: Shows	S.t.3: Names familiar	S.p3.2: Notices and	S.p4.3: Asks	K-LS1-1: Uses
in animals and living	interest in and	objects, animals,	asks questions about	/answers	observations to describe
things.	engages with living	body parts.	what is the same and	questions about	patterns of what plants
	things.		what is the	objects,	and animals (including
		S.t.4: Begins to	difference between	organisms and	humans) need to
		identify traits of	categories of plants	events in their	survive.
		living things such as	and animals.	environments.	
		the need for food			K-LS1-C: Organization
		and water to	S.p3.3: Understands	S.p4.4:	for Matter and Energy
		survive.	that living things	Understands	Flow in Organisms-
			need water and	plants and	Understands that all
			food	animals need air,	animals need food in
				food and water.	order to live and grow
					and that they obtain
					their food from plants
					or from other animals.
					Understands that plants
	· ·				need water and light to
					live and grow.

C. Environment and Climate

_	Mobile Infant (by 18 mo.)	Toddler (by 36 mo.)	Pre 3 (by 48 mo.)	Pre 4 (by 60 mo.)	Kindergarten (by the end of ktgn.)
Not yet age appropriate	Not yet age appropriate	,	S.p3.5: Makes simple observations of the weather.	S.p4.5: Observes and discusses changes in weather and seasons using common weather-related vocabulary.	K-ESS2-1: Uses and share observations of local weather conditions to describe patterns over time. K-ESS2-D: Weather and Climate: Understands that weather is the

	S.p4.6: Observes and	combination of sunlight, wind, snow or
	explains how plants and	rain and temperature in a particular
	animals respond to	region at a particular time. Understands
	changes in the	that people measure these conditions to
	environment and in	describe and record the weather and to
	seasons.	notice patterns over time.
	S.p4.7: Understands how	K-ESS3-2: Asks questions to obtain
	actions people take may	information about the purpose of
	change the environment	weather forecasting to prepare for and
	and the impact actions	respond to severe weather.
	have on the	
	environment.	K-ESS3-B: Natural Hazards: Understands
		that some kinds of severe weather are
	S.p4.8: Demonstrates an	more likely than others in a given region.
	understanding that the	Understands that weather scientists
	sun provides light and	forecast severe weather so that the
	warmth.	communities can prepare for and
		respond to these events
	S.p4.9: Demonstrates an	'
	understanding that	K- PS3-1: Makes observations to
	different weather	determine the effect of sunlight on
	conditions require	Earth's surface.
	different clothing or	
	accessories.	K-PS3-2: Uses tools and materials to
	decessories.	design and build a structure that will
		reduce the warming effect of sunlight on
		an area.
		an area.
		K-PS3-3-B: Conservations of Energy and
		Energy Transfer: Understands that
		sunlight warms the Earth's surface.
		Energy Transfer: Understands that

D. Habitats and Human Impact

Young Infant	Mobile Infant	Toddler (by 36	Pre 3 (by 48	Pre 4 (by 60	Kindergarten (by the end of ktgn.)
(by 8 mo.)	(by 18 mo.)	mo.)	mo.)	mo.)	
S.i.4: Observes	S.mi.4: Begins	S.t.7:	S.p3.6:	S.p4.10:	K-ESS3-1: Uses a model to represent the relationship
animals in	to observe	Demonstrates	Comments on	Demonstrates	between the needs of different plants or animals
their natural	and place	an	an animal's	an	(including humans) and the places they live.
habitat	animals in	understanding	appearance,	understanding	K-ESS3-A: Natural Resources: Understands that living
	categories	that people and	behavior or	that living	things need water, air and resources from the land
	(farm, zoo,	animals can live	habitat.	things exist in	and they live in places that have the things they
	etc.)	in different		different	need; understand that humans use natural resources
		places.	S.p3.7:	habitats.	for everything they do.
			Acquires and		K-ESS3-3: Communicates solutions that will reduce
		S.t.8: Enacts	uses basic	S.p4.11:	the impact of humans on the land, water, air and/ or
		animals'	vocabulary for	Demonstrates	other living things in the local environment.
		activities in	plants,	ways in which	K-ESS3-C: Human Impacts on Earth Systems:
		pretend play.	animals and	the	Understands things that people do to live
			humans.	environment	comfortably can affect the world around them, but
				provides	they can make choices that reduce their impacts on
			S.p3.8: With	natural	the land, water, air and other living things.
			adult	resources that	K-ESS2-1: Constructs an argument supported by
			direction,	are needed by	evidence for how plants and animals (including
			participates in	people.	humans) can change the environment to meet their
			activities to		needs.
			preserve the	S.p4.12:	K-ESS2.E: Biogeology: Understands that plants and
			environment.	Recognize	animals can change their environment.
				actions impact	K-ESS3-C: Human Impacts on Earth Systems:
				the	Understands things that people do to live
				environment.	comfortably can affect the world around them, but
					they can make choices that reduce their impacts on
					the land, water, air and other living things.

Creative Arts

Creativity through the arts can and should be woven throughout all areas of a young child's learning opportunities. As children develop, they experience their world through play, learning to respond thoughtfully and sensitively to their environment. For children, creative play allows them to interpret their real and imagined worlds within a safe environment; to express curiosity, feelings and understandings; and to discover and appreciate aspects of culture and heritage. Play through the Creative Arts provides children with the opportunities for high-level learning that supports and enhances learning across all domains.

The arts are open-ended, imaginative activities that encourage the exploration of their environment. By focusing on the creative process in artistic play rather than the product, children can build confidence, strengthen independence, and develop problem-solving skills.

Equity and inclusion in early childhood assures access, participation, and supports for all children of all abilities and cultural backgrounds. To foster development, a sense of belonging, friendships, and respectful relationships for all children, adults must provide a diverse range of learning opportunities, activities, settings and environments.

Creative Arts Key Terms

Cross Lateral Movement- motion that requires coordinating movement on both sides of the body, for example, when a child crawls, or touching your right elbow to your left knee.

Axial Movement- movement anchored to one spot by a body part, for example, when you raise your arm, bend your knees, or turn your head. **Locomotor Movement**- movement where the body travels through space from one location to another, for example, walking, running, jumping, hopping, crawling, marching, climbing, galloping, etc.

The Kansas Early Learning Standards is a statewide resource and are not designed or intended to be used as part of the process of developmental screening or assessment.

Creative Arts Standards

A. Dance

Young Infants (by 8 mo.)	Mobile Infant (by 18 mo.)	Toddler (by 36 mo.)	Pre 3 (by 48 mo.)	Pre 4 (by 60 mo.)	Kindergarten (by the end of ktgn.)
CA.i.2a: Responds to sounds, visual images and motions. CA.i.4a: Moves body when happy and excited.	CA.mi.2b: Responds to Familiar movement that has a beat or rhythm. CA.mi.3a: Starts and stops with music cues with adult guidance. CA.mi.3b: Explores bending, stretching, small and big. CA.mi.4a: Controls some body movements. CA.mi.4b: Demonstrates following simple directions	CA.t.2c: Bends, reaches, stretches, rocks, sways, shakes, kicks, different parts of the body in response to music. CA.t.3a: Stops and starts with music cues. CA.t.3b: Improvises movement to fast and slow music. CA.t.2a: Stops and starts with music cues. CA.t.2b: Improvises movement to fast and slow music.	CA.p3.1a: Explores moving all body parts in isolation. CA.p3.1b: Explores cross lateral movements. CA.p3.2a: Moves one body part in response to a simple rhythm pattern. CA.p3.2b: Demonstrates the difference between still and moving. CA.p3.2c: Moves over, under and around objects. CA.p3.3a: Creates high, medium and low shapes.	CA.p4.1a: Explores one body part in conjunction with other body parts, balance on one foot. CA.p4.1b: Skips, slides, leaps. CA.p4.2a: Dances to music with varying tempos. CA.p4.2b: Creates simple rhythm patterns and is able to repeat them. CA.p4.2c: Moves through combinations of pathways, straight, zigzag, diagonal, curve. CA.p4.2d: Expands movement vocabulary by exploring words (e.g., suspend, swing,	DA:Pr4.1.K Physical a. Makes still and moving body shapes that show lines (for example, straight, bent, and curved), changes levels, and vary in size (large/small). Join with others to make a circle formation and work with others to change its dimensions. b. Demonstrates tempo contrasts with movements that match to tempo of sound stimuli. c. Identifies and applies different characteristics to movements (for example, slow, smooth, or wavy).

	CA.p3.3b: Explores and creates patterns. CA.p3.3c: Combines axial and locomotor movements together CA.p3.4a: Listens to musical cues and teacher instruction. CA.p3.4b: Dances with purpose attentive to music and instruction.	point, burst, float, droop, carve, creep, open and close). CA.p4.3a: Creates movement based on imagery from pictures, books or other ideas. CA.p4.4a: Demonstrates the ability to listen and carry out instruction. CA.p4.4b: Demonstrates the ability to create movement and discovery and maintain spatial awareness.	a. Demonstrates same- side and crossbody locomotor and nonlocomotor movements, body patterning movements, and body shapes. b. Moves safely in general space and start and stop on cue during activities, group formations, and creative explorations while maintaining personal space. c. Moves body parts in relation to other body parts and repeat and recall movements upon request DA:Pr6.1.K: Physical a. Dances for and with others in a designated space. b. Selects a prop to use as part of a dance
--	--	--	--

B. Music

Young Infants (by 8 mo.)	Mobile Infant (by 18 mo.)	Toddler (by 36 mo.)	Pre 3 (by 48 mo.)	Pre 4 (by 60 mo.)	Kindergarten (by the end of ktgn.)
CA.i.5a: Attends to sounds through music exposure. CA.i.5b: Begins to make vocal sounds. CA.i.6a: Moves body to music. CA.i.8a: Attends to music and rhythm patterns through music exposure.	CA.mi.5a: Responds physically to various rhythmic patterns in sound. CA.mi.5b: Vocalizes in response to rhythm. CA.mi.6a: Identifies sources of sounds (i.e., dog, cat, car, etc.). CA.mi.6b: Moves to music-rhythm. CA.mi.7a: Chooses from variety of objects (instruments/toys). CA.mi.7b: Explores bringing objects together to make sounds. CA.mi.8a: Follows and tracks various types of music through movement, facial expressions, verbalizations	CA.t.5a: Begins to verbalize words to simple songs. CA.t.6a: Responds to tempos presented in a variety of ways (physically, verbally, with instruments). CA.t.7a: Follows simple rhythmic patterns with musical instruments.	CA.p3.5a: Repeats sound and rhythm patterns. CA.p3.5b: Sings familiar simple songs. CA.p3.7a: Repeats song patterns and rhythmic movements to music. CA.p3.8a: Demonstrates understanding of concepts using vocal and physical movement and instruments, e.g., soft/loud, high/low, fast/slow.	CA.p4.5a: Participates in more complex songs (songs with numbers, physical movements, musical games, etc.). CA.p4.6a: Demonstrates movement without prompting (e.g., march, hop, tiptoe, skip). CA.p4.7a: Creates own songs and movements, including musical instruments.	Pr.1.K: Physical With guidance, demonstrates and states personal interest in varied musical selections. Pr.2.K Physical With guidance, explores and demonstrates awareness of music contrasts (such as high/low, loud/soft, same/different) in a variety of music selected for performance. Pr.3.K: Physical With guidance, demonstrates an awareness of expressive qualities (such as voice quality, dynamics, and tempo) that support the

			creators' expressive intent. Pr.4.K.a: Physical With guidance, applies personal, teacher, and peer feedback to refine performances. Pr.4.2.K.b Physical With guidance, uses suggested strategies in rehearsal to improve the expressive qualities of music. Pr.5.K.a:Physical With guidance, performs music with expression. Pr.5.K.b: Physical Performs appropriately for the audience.
--	--	--	--

C. Dramatic Play

Young Infants	Mobile Infant (by 18	Toddler (by 36	Pre 3 (by 48 mo.)	Pre 4 (by 60 mo.)	Kindergarten (by the end of
(by 8 mo.)	mo.)	mo.)			ktgn.)
CA.i.10a:	CA.mi.10a: Enjoys	CA.t.10a:	CA.p3.9a: Retells nursery	CA.p4.9a: Takes a role in acting	
Responds to	listening to stories,	Participates in	rhymes and sings simple	out a story.	
voices.	songs.	acting out	songs.		
		nursery rhymes,		CA.p4.9b: Creates dialogue	
CA.i.10b:	CA.mi.10b:	fingerplays,	CA.p3.10b: Begins to	specific to a type of character.	
Repeats	Understands and	songs (e.g., Jack	differentiate between real		
sounds vocally	responds to pictures	Be Nimble, Jack	and pretend.	CA.p4.10a: Anticipates story	
and	in books that create a	in the Box).		plot and structure of story.	
physically.	story.		CA.p3.10c: Participates in		
		CA.t.10b:	songs, stories, fingerplays,	CA.p4.10c: Participates with	
CA.i.10c:	CA.mi.10c: Initiates	Recreates the	chants with voice and	others in listening and	
Responds to	and playfully interacts	plot of familiar	body together.	responding in dramatic role.	
songs, chants,	with familiar people.	stories or			
nursery		movies.	CA.p3.10d: Begins to	CA.p4.10d: Acts out feelings	
rhymes,	CA.mi.11b:		change voice, emotion,	with body and voice in	
rhythms,	Demonstrates simple	CA.t.11b: Moves	and body in play	dramatic play situations.	
pictures in	character/animal	inanimate	situations.		
books.	sounds with motions.	objects (e.g., toy		CA.p4.11a: Creates a story and	
		characters) in a	CA.p3.11a: Follows simple	assigns roles for self and	
	CA.mi.12a: Responds	play situation.	instructions to recreate	others.	
	to favorite songs,		story and dramatic		
	stories, etc. by	CA.t.11.d:	movement.	CA.p4.11b: Repeats dialogue	
	repeating repetitive	Shows		and movement to tell a story.	
	phrases of stories at	enjoyment in	CA.p3.11b: Uses costumes		
	appropriate times or	wearing	to become a character in	CA.p4.11e: Creates and	
	anticipating and	costumes to	everyday environment.	executes complicated plot with	
	verbalizing action of	pretend to be		conflict and resolution.	
	story and responds	other than self.	CA.p3.11c: Uses		
	playfully with props		props/objects in creative	CA.p4.12c: Creates unique	
			ways to promote and	characters using imagination.	
			create a story.		

D. Visual Arts

Young Infants (by 8 mo.)	Mobile Infant (by 18 mo.)	Toddler (by 36 mo.)	Pre 3 (by 48 mo.)	Pre 4 (by 60 mo.)	Kindergarten (by the end of ktgn.)
CA.i.13a: Begins to respond to visual elements present in the environment (light, color, patterns, etc.). CA.i.14a: Explores and responds to various textures and sensory materials - fabric, water, sand, etc.	CA.mi.13a: Scribbles with a crayon. CA.mi.14a: Examines details of pictures, photographs, and illustrations. CA.mi.15a: Explores sensory materials (e.g., non-toxic paint, finger paint, paper, playdough, sand, etc.). CA.mi.16a: Repeats actions, sounds, activities, etc.	CA.t.13a: Grips paint brush, crayons, pipette, spray bottle, etc. CA.t.13b: Makes random and disordered scribbles. CA.t.14a: Explores a variety of art media (e.g., painting, gluing, printing, fingerpainting, clay, etc.). CA.t.15a: Explores and manipulates sensory materials. CA.t.15b: Demonstrates self-expression with art materials.	CA.p3.13a: Begins to use scissors. CA.p3.13b: Creates visual art with various materials; begins to use color, lines, and shapes to communicate meaning. CA.p3.14b: Uses materials to build and create a three-dimensional structure to represent another item (blocks become a castle, clay becomes a snake) CA.p3.15a: Creates work that requires some planning CA.p3.15b: Works independently to create art. CA.p3.16a: Mixes colors to create a new color. CA.p3.16b: Identifies shapes in art.	CA.p4.13a: Uses a variety of materials and tools to create art. CA.p4.14c: Begins to create drawings that are better defined, more detailed and more realistic. CA.p4.16a: Demonstrates understanding of art vocabulary and concepts. CA.p4.16b: Discusses own artistic creations and those of others.	Kindergarten Pr4.1.K: Presenting Selects art objects for personal portfolio and display, explains why they were chosen. Kindergarten Pr5.1.K: Presenting Explains the purpose of a portfolio or collection. Kindergarten Pr.6.1.K: Presenting Explains what an art museum is and distinguishes how an art museum is different from other buildings.